




LANDSCAPE PRODUCTS



	See it. Feel it. Build it. Live it.	2	Röcka wall & edge double-sided	86	
	Trend Report English Garden	4	Suprema split face wall Semma wall collection	87 88	- 3
EN STEEL	Country Rustic	10	CAPS	90	, in
	Contemporary Polished Casual	14 18	Compatibility chart	92	100
	Euro Flair	22	Aged cap double-sided	94	島
	SLABS	26	Architectural double-sided cap DNEW Bali Travertina pool coping	95 96	
	Aberdeen slab collection	28	Brandon cap DNEW	97	
	Blu 60 mm slate collection Blu 60 mm galaxy, polished & smooth slab	30 32	Bullnose cap & pool coping Bullnose grande cap & pool coping DNEW	98 99	
	Borealis slab collection	34	Escala 3.5" cap	100	
	Inca slab	36	Graphix reversible cap DNEW	101	
	Industria slab Maya slab	37 38	Piedimonte cap collection double-sided Portofino cap double-sided	102 103	
	Monticello slab collection	39	Prima 14" split face & polished cap	104	
	Travertina slab collection	40	Raffinato cap double-sided	105	
	Para slab collection Tux slab collection	42 43	Stonedge pillar cap York cap	106 107	
深意		44	STEPS & OVERLAY SYSTEM	108	3
	Antika paver	46	Borealis step	110	
	Blu 80 mm slate paver collection	48	Maya step	112	
	Blu 80 mm galaxy, polished & smooth paver Eva paver	50 52	Raffinat <mark>o</mark> step Röcka step collection	113 114	
AL SECTION AND ADDRESS OF THE PARTY OF THE P	Flagstone paver	53	York step	115	
	Industria polished, smooth & granitex paver Linea paver collection	54 56	Blu 45 mm slate & smooth overlay system Venetian slate & smooth overlay system	116 117	
	Mista paver collection	57	PRODUCTURE AND ADDRESS OF THE PARTY OF THE P	200	
	San marino paver collection	58	EDGES Avignon edge	118 120	
	Victorien paver collection Villagio paver	59 60	Borealis wall & edge	120	
	Legacy collection	62	Brandon edge	121	
HARRY CONTRACTOR	Allegro paver Parisien paver	62 63	Pietra edge Raffinato pillar & edge	122 122	
			Röcka wall & edge	123	
	PERMEABLE PAVERS Antika paver	66	Tundra edge	123	-
Tour A	Blu 60 & 80 mm galaxy, polished, slate & smooth DNEW		OUTDOOR FEATURES	124	
V	Mista Random paver	68	Grill Island Manchester Foyer fire place	126 127	N
	Victorien 60 mm permeable paver Pure permeable paver	69 70	Manchester Elite pizza oven	128	
1	Villagio permeable paver	71	Manchester Rustic pizza oven Raffinato pizza oven	128 129	
The state of the s	WALL	72	Forno oven	129	
1 10 6	Baltimore wall collection double-sided	74	Prescott fire pit	130	
	Borealis wall & edge double-sided Brandon wall collection double-sided INEW	75 76	Raffinato fire pit Valencia fire pit	131 132	
	Escala wall double-sided	78	Brandon fire pit collection DNEW	134	
1	Graphix wall double-sided	79	Colorus Coopulicato	170	
	Manchester wall double-sided Prescott wall collection double-sided	80 81	Colour Coordinate Warranty	136 138	-
	Mini-Creta Architectural wall collection double-sided	82	Other Products	140	
A 1711 TO	Mini-creta wall collection double-sided Raffinato wall collection double-sided	83	MARKET		
A A A C	Namiliato Wali collection double staca	04			
Account to the last of the las		LEGEND			



SEE IT.

Browse our **product collections** for design ideas & inspirations

FEEL T

Find an **authorized dealer** near you to see the product & get pricing

Get a free consultation with a Techo-Bloc certified installer

LIVE T

Redefine your landscape to redefine the way you live



T E C H O - B L O C . C O M





REDEFINING LANDSCAPE PRODUCTS



TREND REPORT >

BALTIMORE wall, shale grey GA DEN

The English culture is one of traditionalism prizing enduring beauty and practicality. This modernized English Garden uses lush, colourful flora to soften robust & highly-textured walls like the timeless Baltimore & Röcka wall collections. Organics like thyme, grass and moss flow between large slate-textured Aberdeen concrete slabs and cobblestone look-a-like Antika pavers for touches of unbridled beauty that remain true to nature.



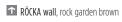
ABERDEEN slab, rock garden brown







RÖCKA step,rock garden brown
Furniture: gardencottage.com





ABERDEEN slab, azzurro • PIETRA edge & ANTIKA paver, sandlewood

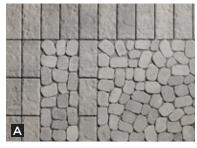
Furniture: avency.ca

Refer to the **ENGLISH GARDEN Style Lab** on the next page for more ideas. \rightarrow

STYLE YOURS















- **A** BLU 60 mm slate slab (6"×13"), shale grey ANTIKA paver, shale grey
- **B** RAFFINATO cap, greyed nickel SEMMA wall, shale grey
- C ANTIKA paver, shale grey INCA slab, victoria
- **D** SAN MARINO paver small rectangles, shale grey
- **E** ABERDEEN slab (30 × 30), rock garden brown



CUSTOM 180 MM BRANDON fire pit & EVA slab, champlain grey

Cottage Vibes

Nothing embodies rustic like the raw texture of wood. The Borealis stone collection pushes the envelope on traditional landscape products by capturing the look & feel of wood. This splinter-free, weather-resistant and maintenance-free alternative is more durable & more practical than its natural counterpart. Creating elements of elevation the Brandon wall is among the most-versatile and well-suited for rustic outdoor design. Its highly-textured rock face and multi-dimensional hues merge together creating remarkably functional outdoor features for backyard bonfires (Brandon Fire Pit) & early evening cookouts (Brandon wall Pizza Oven).






BRANDON wall, champlain grey



BRANDON wall, champlain grey

Refer to the COUNTRY RUSTIC Style Lab on the next page for more ideas. \rightarrow

STYLE YOURS IN STABLE YOURS



ACCESSORIES









- A PRESCOTT wall (2.25" and 4.5"), rock garden brown PORTOFINO cap, chocolate brown
- **B** BOREALIS slab, smoked pine and hazelnut brandy
- MISTA paver square & random, chestnut brown and harvest gold
- **D** BLU 60 mm slab slate, champlain grey BOREALIS slab, smoked pine
- VILLAGIO paver, chocolate brown and chestnut brown

Contemporary

Chair: roche-bobois.com



GRAPHIX wall, greyed nickel • Cap: BLU GRANDE Polished, greyed nickel

RARY



RAFFINATO cap, greyed nickel

Modernscaping: Sleek & Monochromatic

Modernscaping takes a controlled and minimalistic approach to design with clean lines, pristine surfaces and a monochrome colour palette. Techo-Bloc's polished texture, like the Blu Grande polished slab featured here, is buffed for a sleek finish, allowing the fine aggregates within the slab to catch the light and sparkle. The eye-catching Graphix wall uses contrast in depth, form & texture to create a three-dimensional effect. The mix of smooth and chiseled textures are a first & create visual interest perfect for design lovers and those seeking something modern and out of the box.



BLU GRANDE Polished, greyed nickel

BLU GRANDE Polished, greyed nickel



GRAPHIX wall, greyed nickel • Cap: BLU GRANDE Polished, greyed nickel

Refer to the **CONTEMPORARY Style Lab** on the next page for more ideas. **→**


All furniture: Roche-bobois.com


STYLE Z— YOURS











- A RAFFINATO 180 mm smooth wall, onyx black RAFFINATO 90 mm smooth wall, greyed nickel RAFFINATO cap, onyx black
- **B** BLU 80 mm smooth paver, greyed nickel LINEA paver small rectangles, onyx black
- **E** BLU 60 mm smooth slab, greyed nickel

- INDUSTRIA 600 slab, greyed nickel BOREALIS slab, hazelnut brandy
- ABERDEEN slab 10 × 30, azzurro PIEDIMONTE cap (14" × 30"), riviera



ABERDEEN slab, rock garden brown

Voule, Contrast & Conquer

Define outdoor spaces through the use of high-contrast bandings and elevations. Pictured here, Travertina slab & Bali Travertina pool coping in Ivory offer a blend of cream tones to achieve a soft colour palette with subtle texture. Deep coloured Antika paver cobblestones in Chocolate Brown are then used to frame the pool with a bold statement banding. The open space is then enclosed by the Mini-Creta Architectural wall & pillar collection's natural rugged stone face and clean lines in creamy Harvest Gold colour. The walls & pillars bring a sense of intimacy to the expansive setting; hemming in the large open space and encouraging casual playfulness with a stone fire pit also made from Mini-Creta Architectural.








MINI-CRETA ARCHITECTURAL wall, chestnut brown

Refer to the **POLISHED CASUAL Style Lab** on the next page for more ideas. \rightarrow

TRAVERTINA slab, ivory • ANTIKA paver, chestnut brown

STYLE YOURS WE YOURS








- ${\color{red} \underline{ \hspace{0.5cm} A}}$ BOREALIS slab, hazelnut brandy ANTIKA paver, chestnut brown
- **■** TRAVERTINA 20 × 30 slab, ivory BOREALIS 5 × 30 slab, hazelnut brandy
- **C** PRIMA cap, chestnut brown RAFFINATO 90 mm wall, greyed nickel MINI-CRETA wall 3" & 6", chestnut brown
- $\hfill \square$ INDUSTRIA 300 × 600 smooth paver, greyed nickel SAN MARINO paver small rectangles, chestnut brown
- BLU 60 mm slate slab, shale grey BOREALIS 5 × 30 slab, hazelnut brandy

Hair Mair roche-bobois.com

High-Impact, High-Contrast Wesign

Euro flair is all about achieving high-impact design through the collision of Old World architecture and avant-guard elements. The Tux outdoor slab collection reinvents the vintage sophistication of Europe's classic black and white tiling by bringing the trend to gallerias and outdoor terraces. The checkerboard mix of the Tux collection in Greyed Nickel and Onyx Black presents an intricate geometric floor pattern that becomes an ideal backdrop for modern black and white decorative accents.



BULLNOSE cap, onyx black



■ BLU GRANDE polished, greyed nickel



TUX slab, onyx black & greyed nickel



INDUSTRIA slab, greyed nickel • VICTORIEN 60 mm paver, onyx black, BULLNOSE cap, onyx black

Refer to the EURO FLAIR Style Lab on the next page for more ideas. \rightarrow

EMP Frair VOURS










RAFFINATO pizza oven













- A BLU 60 mm smooth slab (6" × 13"), greyed nickel and onyx black
 INDUSTRIA 600 slab, greyed nickel and onyx black
- **B** TUX slab, greyed nickel and onyx black
- C VILLAGIO paver, shale grey and onyx black BLU GRANDE smooth slab, shale grey
- **B** BALTIMORE 180 mm wall, shale grey, brushed pewter RAFFINATO 180 mm corner smooth, greyed nickel RAFFINATO cap, onyx black
- **E** VICTORIEN and ANTIKA pavers, onyx black






SLABS

MAKE A BIG IMPRESSION.

The slab collection holds some of Techo-Bloc's most eye-catching stone designs. Crafted using ingredients such as granite and other fine quality aggregates, the slab collection achieves the beauty of natural stone while maintaining the durability of traditional concrete slabs. Its natural beauty is captured by the diversity of its details from varying colour blends, to different surface textures. Designed for light pedestrian traffic only, not suitable for vehicle traffic.



ABERDEEN SLAB COLLECTION

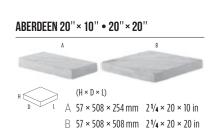












6.58 m²/pal

70.83 ft²/pal











(H × D × L) 57 × 762 × 762 mm 21/4 × 30 × 30 in 9.87 m²/pal 106.25 ft²/pal

BLU 60 MM SLATE COLLECTION





1-2-3 SHALE GREY



CHAMPLAIN GREY



1-2-3 SANDLEWOOD



1-2-3 MOJAVE BEIGE



CHESTNUT BROWN



1-2-3 HARVEST GOLD



AUTUMN RED




CHOCOLATE BROWN*



ONYX BLACK*

*Chocolate brown & onyx black only available in half-pallets.

¹ BLU 60 MM



 $\triangle 60 \times 330 \times 165 \,\text{mm} \quad 2^{3}/8 \times 13 \times 6^{1}/2 \,\text{in}$ β 60 × 330 × 330 mm $2\frac{3}{8}$ × 13 × 13 in \bigcirc 60 × 330 × 495 mm 2 $\frac{3}{8}$ × 13 × 19 $\frac{1}{2}$ in 10.96 m²/pal 116.82 ft²/pal

² BLU 60 MM (6"×13")



 $60 \times 330 \times 165 \text{ mm}$ $2^{3}/8 \times 13 \times 6^{1}/2 \text{ in}$ 10.78 m²/pal 116.05 ft²/pal $*5.88 \, m^2/half \, pal$ *63.30 ft²/half pal

³ BLU GRANDE



 $(H \times D \times L)$ 60 × 495 × 825 mm 2 3/8 × 19 1/2 × 32 1/2 in 8.98 m²/pal 96.71 ft²/pal











BLU 60 MM

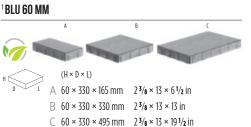
GALAXY, POLISHED & SMOOTH SLAB COLLECTION







²BLU 60 MM (6"×13")



 $10.96 \, \text{m}^2/\text{pal}$

(H × D × L) (H × D × L) 60 × 330 × 165 mm 2³/₈ × 13 × 6¹/₂ in 60 × 495 × 825 mm 2³/₈ × 19¹/₂ × 32¹/₂ in 10.78 m²/pal 116.05 ft²/pal 8.98 m²/pal 96.71 ft²/pal *5.88 m²/half pal *63.30 ft²/half pal

³BLU GRANDE



116.82 ft²/pal

 $^{^*}$ (6" \times 13") smooth in chocolate brown and onyx black are only available in half-pallets.

BOREALIS

SLAB COLLECTION







SAUVIGNON OAK





TONE
DISTRIBUTION
HIGH

SMOKED PINE

BOREALIS SLAB 5"×30"



BOREALIS SLAB 10"×30"




(H×D×L)
57×254×762 mm 21/4×10×30 in
6.58 m²/pal 70.83 ft²/pal
34 units/pal





INCA














BAJA BEIGE CORAL SANDS

VICTORIA

RIVIERA

INCA



H D

A $51 \times 381 \times 191 \text{ mm}$ $2 \times 15 \times 7 \frac{1}{2} \text{ in}$

A 51 × 381 × 191 mm 2 × 15 × 7 ½ II B 51 × 381 × 381 mm 2 × 15 × 15 in

C $51 \times 381 \times 572 \text{ mm}$ $2 \times 15 \times 22 \frac{1}{2} \text{ in}$

6.18 m²/pal 66.5 ft²/pal



INDUSTRIA

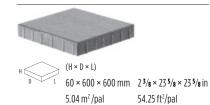
SLAF





A minimum pre-order of 2500 \mbox{ft}^2 is required for on order items.

INDUSTRIA 600 SERIES





MAYA SLAB





BAJA BEIGE

TONE DISTRIBUTION MEDIUM

MAYA SLAB



(H × D × L) A - F 57 × 584 × 788 mm 21/4 × 23 × 31 in 7.82 m²/pal 84.15 ft²/pal 17 units/pal



MONTICELLO













OLIVE

ROCK GARDEN BROWN

CHOCOLATE BROWN

AZZURRO









57 × 508 × 254 mm 2 1/4 × 20 × 10 in

6.58 m²/pal 70.83 ft²/pal

MONTICELLO 20"× 30"



 $(\mathbb{H}\times\mathbb{D}\times\mathbb{L})$

 $57 \times 508 \times 762 \,\text{mm}$ $2 \,\text{V}_4 \times 20 \times 30 \,\text{in}$ $6.58\,\mathrm{m}^2/\mathrm{pal}$ 70.83 ft²/pal



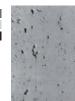
TRAVERTINA

SLAB COLLECTION













RIVIERA

ROCK GARDEN BROWN

IVORY

TRAVERTINA 20"× 10" • 20"× 20"





 $57 \times 508 \times 254 \,\text{mm}$ $2\frac{1}{4} \times 20 \times 10 \,\text{in}$

 $6.59 \, \text{m}^2/\text{pal}$ 70.89 ft²/pal

TRAVERTINA 20"×30"



 $(H \times D \times L)$ $57 \times 508 \times 762 \text{ mm}$ $2\frac{1}{4} \times 20 \times 30 \text{ in}$ 6.59 m²/pal 70.89 ft²/pal

TRAVERTINA 30"×30"





 $57 \times 762 \times 762 \text{ mm}$ $2\frac{1}{4} \times 30 \times 30 \text{ in}$ 9.87 m²/pal 106.25 ft²/pal









PARA 500 × 250 SMOOTH & POLISHED



 $(H \times D \times L)$

 $60\times500\times250~\text{mm}$ $~2\,^{3}\!/_{8}\times19\,^{11}\!/_{16}\times9\,^{3a}\!/_{16}$ in 118.40 ft²/pal 11 m²/pal

PARA 500 × 500 SMOOTH & POLISHED



 $(H \times D \times L)$ $60 \times 500 \times 500 \text{ mm}$ $2\sqrt[3]{8} \times 19\sqrt[11]{16} \times 9\sqrt[11]{16} \text{ in}$ 11 m²/pal 118.40 ft²/pal

PARA 500 × 750 SMOOTH & POLISHED



 $(H \times D \times L)$

 $60 \times 500 \times 750 \text{ mm}$ $2\sqrt[3]{8} \times 19\sqrt[11]{16} \times 29\sqrt[1]{2} \text{ in}$ 8,25 m²/pal 88.40 ft²/pal



TUX SLAB COLLECTION









 $60 \times 300 \times 300 \text{ mm}$ $2^{3/8} \times 11^{13/16} \times 11^{13/16} \text{ in}$ $11.88 \, \text{m}^2/\text{pal}$ 127.88 ft²/pal 132 units/pal





 $(H \times D \times L)$

 $60 \times 300 \times 600 \text{ mm}$ $2^{3}/8 \times 11^{13}/16 \times 23^{5}/8 \text{ in}$ 10.80 m²/pal 116.25 ft²/pal 60 units/pal











PAVERS

THE POWER OF INTERLOCKING.

All Techo-Bloc pavers are interlocking, designed to withstand vehicle traffic, salt-resistant and backed by a lifetime transferable warranty. They contain colour all the way through to allow for a natural-wear that won't have colour fade over time. It is our long-standing mission to maintain our position as world leaders for quality in the manufacture of landscape pavers.

ANTIKA

PAVER















ONYX BLACK

CHOCOLATE BROWN

SANDLEWOOD

SHALE GREY

ANTIKA













BLU 80 MM

SLATE PAVER COLLECTION






















CHAMPLAIN CHESTNUT SHALE GREY SANDLEWOOD MOJAVE BEIGE HARVEST GOLD BROWN GREY

BROWN

ONYX BLACK

¹ BLU 80 MM



 $\triangle 80 \times 330 \times 165 \,\text{mm} \qquad 3^{1/8} \times 13 \times 6^{1/2} \,\text{in}$ $B 80 \times 330 \times 330 \text{ mm} \quad 31/8 \times 13 \times 13 \text{ in}$ \bigcirc 80 × 330 × 495 mm 3 $\frac{1}{8}$ × 13 × 19 $\frac{1}{2}$ in 84.96 ft²/pal 7.90 m²/pal

² BLU 80 MM (6"×13")



 $80 \times 330 \times 165 \text{ mm}$ $3^{1/8} \times 13 \times 6^{1/2} \text{ in}$ 7.84 m²/pal 84.40 ft²/pal













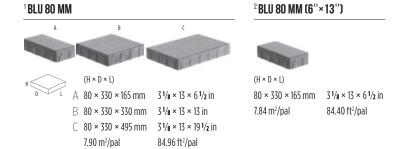
BLU 80 MM

GALAXY, POLISHED & SMOOTH PAVER COLLECTION

















MOJAVE BEIGE



HARVEST GOLD










EVA



 \triangle 60 × 223 × 112 mm 2 3/8 × 8 3/4 × 4 3/8 in

 $B 60 \times 223 \times 223 \,\text{mm} \, 2^{3/8} \times 8^{3/4} \times 8^{3/4} \,\text{in}$ \bigcirc 60 × 223 × 335 mm 2 $\frac{3}{8}$ × 8 $\frac{3}{4}$ × 13 $\frac{3}{16}$ in 12.31 m²/pal 132.48 ft²/pal







FLAGSTONE













CHAMPLAIN GREY


SANDLEWOOD

CHESTNUT BROWN

HARVEST GOLD

MOJAVE BEIGE

FLAGSTONE



 $31/8 \times 1315/16 \times 117/8 in$

81.60 ft²/pal

80 × 354 × 301 mm

7.58 m²/pal










INDUSTRIA

POLISHED, SMOOTH & GRANITEX PAVER COLLECTION







A minimum pre-order of 2500 ft² is

300 SERIES: PRE-ORDER ONLY - MIN.1000 FT²

600 SERIES: PRE-ORDER ONLY - MIN.1000 FT²





 $(H \times D \times L)$

 $100 \times 200 \times 200 \text{ mm}$ $3.15/16 \times 7.7/8 \times 7.7/8 \text{ in}$ 5.60 m²/pal 60.28 ft²/pal

 $(H \times D \times L)$ 100 × 300 × 100 mm $4.20 \, \text{m}^2/\text{pal}$

 $3^{15}/_{16} \times 11^{13}/_{16} \times 3^{15}/_{16}$ in 45.21 ft²/pal

 $(H \times D \times L)$

 $100 \times 600 \times 200 \text{ mm}$ $3 \frac{15}{16} \times 23 \frac{5}{8} \times 7 \frac{7}{8} \text{ in}$ 45.21 ft²/pal 4.20 m²/pal



600 SERIES

Exception: greyed nickel and onyx black in smooth are **in stock** items.

 $(H \times D \times L)$

100 × 600 × 100 mm 4.20 m²/pal

 $3^{15}/_{16} \times 23^{5}/_{8} \times 3^{15}/_{16}$ in 45.21 ft²/pal



 $(\mathbb{H}\times\mathbb{D}\times\mathbb{L})$ 100 × 200 × 400 mm 5.60 m²/pal

 $3.15/_{16} \times 7.7/_8 \times 15.3/_4$ in $100 \times 300 \times 150$ mm 60.28 ft²/pal



 $6.62\,\mathrm{m}^2/\mathrm{pal}$

 $3^{15}/_{16} \times 11^{13}/_{16} \times 5^{7}/_{8}$ in 71.20 ft²/pal



100 × 600 × 600 mm $5.04 \, \text{m}^2/\text{pal}$

 $3\frac{15}{16} \times 23\frac{5}{8} \times 23\frac{5}{8}$ in 54.25 ft²/pal



100 × 600 × 300 mm $5.04 \, \text{m}^2/\text{pal}$

 $3^{15}/_{16} \times 23^{5}/_{8} \times 11^{13}/_{16}$ in 54.25 ft²/pal








100 × 300 × 300 mm $3\,^{15}/_{16}\, imes$ 11 $^{13}/_{16}\, imes$ 11 $^{13}/_{16}$ in 7.56 m²/pal 81.38 ft²/pal

LINEA PAVER COLLECTION





LINEA SMALL RECTANGLES

 \land 100 × 100 × 225 mm 3 15/16 × 3 15/16 × 8 7/8 in

 \bigcirc 100 × 100 × 425 mm 3 15/16 × 3 15/16 × 16 3/4 in 7.51 m²/pal

80.81 ft²/pal *46.18 ft 2 /half pal $*4.29 \text{ m}^2/\text{half pal}$

LINEA LARGE RECTANGLES



A 100 × 150 × 225 mm $3\frac{15}{16} \times 5\frac{7}{8} \times 8\frac{7}{8}$ in

○ 100 × 150 × 425 mm 7.17 m²/pal

 $*4.10 \text{ m}^2/\text{half pal}$

 $3^{15}/_{16} \times 5^{7}/_{8} \times 16^{3}/_{4}$ in 77.14 ft²/pal

 $*44.08\,ft^2/half\,pal$







^{*} Onyx black and chocolate brown are only available in half-pallets.

MISTA PAVER COLLECTION









CHOCOLATE BROWN



AUTUMN RED



CHESTNUT BROWN 1-2-3



HARVEST GOLD



MOJAVE BEIGE



SANDLEWOOD



CHAMPLAIN GREY 1-2-3



SHALE GREY

MISTA GRANDE





 $80 \times 300 \times 150 \text{ mm}$ $3^{1/8} \times 11^{13}/_{16} \times 5^{7/8} \text{ in}$

 $80 \times 300 \times 300 \text{ mm}$ $3\frac{1}{8} \times 11\frac{13}{16} \times 11\frac{13}{16} = 10\frac{1}{16}$

8.65 m²/pal

93.04 ft²/pal

MISTA RANDOM PERMEABLE 2



 $65 \times 200 \times 100 \text{ mm}$ $2^{9}/_{16} \times 7^{7}/_{8} \times 3^{15}/_{16} \text{ in}$ $65 \times 200 \times 200 \text{ mm}$ $2.9/16 \times 7.7/8 \times 7.7/8 \text{ in}$

10.80 m²/pal

 $65 \times 200 \times 300 \text{ mm}$ $2^{9}/_{16} \times 7^{7}/_{8} \times 11^{13}/_{16} \text{ in}$ 116.20 ft²/pal

MISTA SQUARE 3



 $(H \times D \times L)$

 $65\times300\times300$ mm $~~2^{\,9}/_{16}\times11^{\,13}/_{16}\times11^{\,13}/_{16}$ in 10.80 m²/pal 116.20 ft²/pal







SAN MARINO

PAVER COLLECTION





ONYX BLACK*



CHOCOLATE

BROWN*



BROWN



SANDLEWOOD






CHAMPLAIN GREY

SHALE GREY

SAN MARINO SMALL RECTANGLES



 \triangle 100 × 100 × 225 mm 3 15/16 × 3 15/16 × 8 7/8 in

7.51 m²/pal *4.29 m²/half pal

80.81 ft²/pal *46.18 ft²/half pal

SAN MARINO LARGE RECTANGLES



 $*4.10 \text{ m}^2/\text{half pal}$

A 100 × 150 × 225 mm

B 100 × 150 × 325 mm $3^{15}/_{16} \times 5^{7}/_{8} \times 12^{13}/_{16}$ in

C 100 × 150 × 425 mm $3^{15}/_{16} \times 5^{7}/_{8} \times 16^{3}/_{4}$ in 7.17 m²/pal 77.14 ft²/pal

*44.08 ft²/half pal








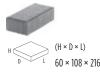
^{*} Onyx black and chocolate brown are only available in half-pallets.

VICTORIEN PAVER COLLECTION



GREY SHALE GREY SANDLEWOOD MOJAVE BEIGE RED & BLACK CHOCOLATE BROWN

VICTORIEN 60 MM



60 × 108 × 216 mm 11.50 m²/pal

2³/₈ × 4¹/₄ × 8¹/₂ in 123.70 ft²/pal





VILLAGIO





















ONYX BLACK*

BROWN*

HARVEST GOLD

CHESTNUT BROWN

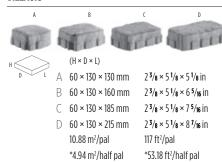
MOJAVE BEIGE

SANDLEWOOD

GREY

SHALE GREY

VILLAGIO







LEGACY COLLECTION





ALLEGRO

PAVER



SHALE GREY



CHAMPLAIN GRFY



SANDLEWOOD



MOJAVE BEIGE



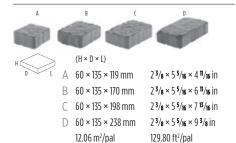
CHESTNUT



HARVEST GOLD



ALLEGRO





PARISIEN

PAVFR



HAMPLAIN SHALE GREY



CHESTNUT



ONYX BLACK*

 * Onyx black & chocolate brown are only available for Parisien Rectangle.

PARISIEN CIRCLE



Various sizes, height of 60 mm Circle diameter 2.41 m 4.70 m²/pal

PARISIEN SQUARE



PARISIEN RECTANGLE



60 × 158 × 238 mm 2 3/8 × 61/4 × 93/8 in 12.47 m²/pal 134.20 ft²/pal

50.70 ft²/pal

7' 11''





PERMEABLE PAVERS

BE ECO-CONSCIOUS.

Techo-Bloc offers various eco-conscious and cost-effective pavements for residential and commercial stormwater management. These permeable pavements were designed to allow for the proper percolation of surface water into the ground; reducing the risk and severity of flooding, eliminating puddles, speeding up the melting process of snow, reducing winter ice hazards and cost-savings on de-icing salt and snow removal. Many municipalities encourage the use of permeable pavements by offering tax incentives and utility fee reductions. Check with your local government to see if they offer and local incentives for permeable pavements.

ANTIKA

PAVER





ONYX BLACK



BROWN







SANDLEWOOD

ANTIKA



Various sizes, height of 60 mm 23/8 in 87 ft²/pal 8.10 m²/pal










BLU 60 & 80 мм

GALAXY, POLISHED, SLATE & SMOOTH



FOR COLOUR AVAILABILITY SEE PAGES 30 TO 33

BLU 60 MM




 β 60 × 330 × 330 mm $2\frac{3}{8}$ × 13 × 13 in \bigcirc 60 × 330 × 495 mm \bigcirc 2 3/8 × 13 × 19 1/2 in

10.96 m²/pal 116.82 ft²/pal

FOR COLOUR AVAILABILITY SEE PAGES 48 TO 51

BLU 80 MM



 $\bigcirc 80 \times 330 \times 495 \, \text{mm} \qquad 3 \, \frac{1}{8} \times 13 \times 19 \, \frac{1}{2} \, \text{in}$ 7.90 m²/pal 84.96 ft²/pal









MISTA RANDOM

PAVER





AUTUMN RED



CHESTNUT

BROWN

HARVEST GOLD



MOJAVE BEIGE







GREY

SHALE GREY

MISTA RANDOM PERMEABLE



B $65 \times 200 \times 200 \text{ mm}$ $2^{9/16} \times 7^{1/8} \times 7^{1/8} \text{ in}$ $65 \times 200 \times 300 \text{ mm}$ $2.9/16 \times 7.7/8 \times 11.13/16 \text{ in}$

10.80 m²/pal 116.20 ft²/pal









VICTORIEN 60 MM

PERMEABLE PAVER





VICTORIEN 60 MM PERMEABLE



110.22 ft²/pal



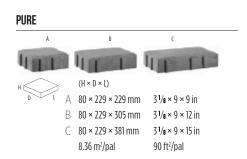




PURE PERMEABLE PAVER















VILLAGIO PERMEABLE PAVER









CHOCOLATE BROWN*



HARVEST GOLD



CHESTNUT BROWN



MOJAVE BEIGE



SANDLEWOOD




CHAMPLAIN **GREY**



SHALE GREY

VILLAGIO



C 60 × 130 × 185 mm $2^{3/8} \times 5^{1/8} \times 7^{5/16}$ in $2^{3/8} \times 5^{1/8} \times 8^{7/16}$ in D 60 × 130 × 215 mm 10.88 m²/pal 117 ft²/pal $*4.94 \, m^2/half \, pal$ *53.18 pi²/half pal

* Onyx black & chocolate brown are only available in half-pallets







WALLS

ELEVATE YOUR DESIGN.

Designing your outdoor landscape goes beyond cladding the ground with something beautiful; it's about creating depth of field and dimension with the use of vertical elements. Wall systems are used to build and frame raised patios and stairways, construct stately pillars, support garden beds and act as a retention system against land erosion.

Techo-Bloc's wall system colours have been coordinated to match our collection of slabs and paving stones; ensuring your outdoor design is well balanced and aesthetically pleasing.

BALTIMORE

WALL COLLECTION DOUBLE-SIDED





BRAZILIAN SAND





CHESTNUT **BROWN**



 ${\sf CHAMPLAIN}$ GREY



NEW COLOUR BRUSHED PEWTER

BALTIMORE 90 MM





1.95 m²/pal

 $\triangle 90 \times 270 \times 230 \times 190 \text{ mm}$ $3.9/16 \times 10.5/8 \times 9.1/16 \times 7.1/2 \text{ in}$ $\ \, \exists \ \ \, 90\times270\times310\times270\,\text{mm} \qquad 3\,{}^{9}/_{16}\times10\,{}^{5}/_{8}\times12\,{}^{3}/_{16}\times10\,{}^{5}/_{8}\,\text{in} \\$ \bigcirc 90 × 270 × 270 × 270 mm 3 $\frac{9}{16}$ × 10 $\frac{5}{8}$ × 10 $\frac{5}{8}$ × 10 $\frac{5}{8}$ in $\bigcirc 90 \times 270 \times 375 \times 355 \text{ mm} 3^{9/16} \times 10^{5/8} \times 14^{3/4} \times 14 \text{ in}$ 21.04 ft²/pal

BALTIMORE 180 MM



C 180 × 270 × 270 × 270 mm

D 180 × 270 × 375 × 355 mm 1.95 m²/pal

 \triangle 180 × 270 × 230 × 190 mm 7 $\frac{1}{16}$ × 10 $\frac{5}{8}$ × 9 $\frac{1}{16}$ × 7 $\frac{1}{2}$ in

 $7\frac{1}{16} \times 10\frac{5}{8} \times 10\frac{5}{8} \times 10\frac{5}{8} \times 10\frac{5}{8}$ in $7\frac{1}{16} \times 10\frac{5}{8} \times 14\frac{3}{4} \times 14$ in

21.04 ft²/pal



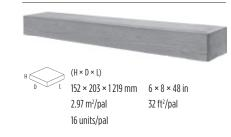


BOREALIS WALL & EDGE DOUBLE-SIDED





BOREALIS WALL & EDGE























SHALE GREY

CHAMPLAIN GREY

SANDLEWOOD

CHESTNUT BROWN

ONYX BLACK

BRANDON 90 MM



 \triangle 90 × 250 × 285 × 245 mm 3 $^{9}/_{16}$ × 9 $^{15}/_{16}$ × 11 $^{1}/_{4}$ × 9 $^{5}/_{8}$ in

 β 90 × 250 × 365 × 325 mm 3 $\frac{9}{16}$ × 9 $\frac{13}{16}$ × 14 $\frac{3}{8}$ × 12 $\frac{13}{16}$ in $\bigcirc 90 \times 250 \times 405 \times 365 \text{ mm} \qquad 3^{9}/_{16} \times 9^{13}/_{16} \times 15^{15}/_{16} \times 14^{3}/_{8} \text{ in}$

1.90 m²/pal 20.44 ft²/pal

BRANDON 90 MM CORNER & PILLARS Pillar height 900 mm/35 7 / 6 in



 $(H \times D \times L)$ 90 × 250 × 360 mm 40 units/pal

 $3^{9}/_{16} \times 9^{13}/_{16} \times 14^{3}/_{16}$ in

BRANDON 180 MM



 $\land 180 \times 250 \times 285 \times 245 \, \text{mm} \qquad 7\, {}^{1}\!\!/_{16} \times 9\, {}^{18}\!\!/_{16} \times 11\, {}^{1}\!\!/_{4} \times 9\, {}^{5}\!\!/_{8} \, \text{in}$

B $180 \times 250 \times 365 \times 325 \text{ mm}$ $7\frac{1}{16} \times 9\frac{18}{16} \times 14\frac{3}{8} \times 12\frac{18}{16} \text{ in}$ 1.90 m²/pal 20.44 ft²/pal

BRANDON 180 MM CORNER & PILLARS Pillar height 900 mm/35 $\frac{7}{16}$ in




 $(H \times D \times L)$ 180 × 250 × 360 mm 20 units/pal

 $7\,{}^{1}\!/_{16} \times 9\,{}^{13}\!/_{16} \times 14\,{}^{3}\!/_{16}$ in





ESCALA WALL DOUBLE-SIDED















SANDLEWOOD MOJAVE BEIGE HARVEST GOLD

CHESTNUT BROWN

SHALE GREY

CHAMPLAIN GREY

ESCALA 3.5" DOUBLE-SIDED WALL



(H×D×L1×L2

 $\text{A} \qquad 90 \times 250 \times 270 \times 220 \text{ (mm)} \quad \text{3 } ^{9} / _{16} \times 9 \text{ } ^{13} / _{16} \times 10 \text{ } ^{5} / _{8} \times 8 \text{ } ^{11} / _{16} \text{ (in)}$

 $\label{eq:continuous} \begin{array}{lll} & & 90\times250\times360\times310 \text{ (mm)} & 3\,^9\!/_{16}\times9\,^{13}\!/_{16}\times14\,^3\!/_{16}\times12\,^3\!/_{16} \text{ (in)} \\ \end{array}$


 $\label{eq:bounds} \beta^* \qquad 90 \times 250 \times 360 \times 360 \ (mm) \quad \ \ 3^{9} / _{16} \times 9^{15} / _{16} \times 14^{3} / _{16} \times 14^{3} / _{16} \ (in)$

2,57 m²/pal. 27.65 pi²/pal.





GRAPHIX WALL DOUBLE-SIDED



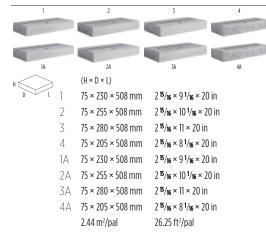




GREYED NICKEL BEIGE CREAM

ONYX BLACK

GRAPHIX







MANCHESTER

WALL DOUBLE-SIDED





SHALE GREY

CHAMPLAIN

GREY



ONYX BLACK*



BROWN*



HARVEST GOLD





BROWN

SANDLEWOOD

MANCHESTER



 $100 \times 200 \times 300 \text{ mm}$ $3^{15}/_{16} \times 7^{7}/_{8} \times 11^{13}/_{16} \text{ in}$

2.70 m²/pal 29.10 ft²/pal *1.35 m²/half pal *14.53 ft2/half pal


*Onyx black and chocolate brown are only available in half-pallets.





PRESCOTT

WALL COLLECTION DOUBLE-SIDED













ROCK GARDEN BROWN

CORAL SANDS

VICTORIA

RIVIERA

PRESCOTT 2.25"



(H × D × L1 × L2)

2.51 m²/pal 27 ft²/pal

CORNER 2.25" Pillar height 1 029 mm/40 1/2 in



 $2^{1/4} \times 9^{13}/_{16} \times 14^{3}/_{16}$ in

PRESCOTT 4.5"



 $(H \times D \times L1 \times L2)$

CORNER 4.5" Pillar height 1 029 mm/40 $^{1}/_{2}$ in




(H × D × L) 114 × 250 × 360 mm 36 units/pal

 $4^{1/2} \times 9^{13}/_{16} \times 14^{3}/_{16}$ in



MINI-CRETA ARCHITECTURAL

WALL COLLECTION DOUBLE-SIDED





SHALE GREY



CHAMPLAIN

GREY





SANDLEWOOD








RROWN

CHOCOLATE BROWN*

ONYX BLACK*

MINI-CRETA 3" ARCHITECTURAL



 \triangle 75 × 250 × 230 × 180 mm 2 15/16 × 9 13/16 × 9 1/16 × 7 1/16 in

 $B^* 75 \times 250 \times 300 \times 300 \text{ mm}$ $2 \frac{15}{16} \times 9 \frac{13}{16} \times 11 \frac{13}{16} \times 11 \frac{13}{16} \times 11 \frac{13}{16} = 11 \frac{13}{16} \times 11 \frac{13}{16} \times 11 \frac{13}{16} \times 11 \frac{13}{16} = 11 \frac{13}{16} \times 11$

24 ft²/pal 2.23 m²/pal *1.11 m²/half pal *12 ft²/half pal

PILLAR 24" MINI-CRETA 6"ARCHITECTURAL Pillar height 900 mm/35 1/16 in







 $150 \times 203 \times 406 \,\text{mm}$ $5^{7/8} \times 8 \times 16 \,\text{in}$ 24 units/pal

* Onvx black and chocolate brown are only available in half-pallets for Mini-Creta 3"Architectural.

MINI-CRETA 6"ARCHITECTURAL





 $\land 150 \times 250 \times 230 \times 180 \text{ mm} \qquad 5 \frac{7}{8} \times 9 \frac{13}{16} \times 9 \frac{1}{16} \times 7 \frac{1}{16} \text{ in}$

 $\ \, \exists \ \, 150 \times 250 \times 300 \times 250 \ \text{mm} \quad \, 5^{7}/_{8} \times 9^{18}/_{16} \times 11^{18}/_{16} \times 9^{18}/_{16} \ \text{in}$

 $B^* 150 \times 250 \times 300 \times 300 \text{ mm}$ $5^{7/8} \times 9^{18/16} \times 11^{18/16} \times 11^{18/16} \text{ in}$

 $(150 \times 250 \times 375 \times 325 \text{ mm})$ $5^{7/8} \times 9^{18/16} \times 14^{3/4} \times 12^{18/16} \text{ in}$

D $150 \times 250 \times 375 \times 350 \text{ mm}$ $5\frac{7}{8} \times 9\frac{13}{16} \times 14\frac{3}{4} \times 13\frac{3}{4} \text{ in}$ 2.79 m²/pal 30 ft²/pal





MINI-CRETA

WALL COLLECTION DOUBLE-SIDED





ONYX BLACK*

CHOCOLATE

BROWN*



AUTUMN RED













MINI-CRETA 3"



(H×D×L1×L

2.23 m²/pal 24 ft²/pal *1.11 m²/half pal *12 ft²/half pal

PILLAR 24" MINI-CRETA 3" Pillar height 900 mm/35 1/16 in



(H × D × L) 75 × 203 × 406 mm 48 units/pal

2**7/8** × 8 × 16 in

 * Onyx black and chocolate brown are only available in half-pallets for Mini-Creta 3".

MINI-CRETA 6"



 $(H \times D \times L1 \times L2)$

A 150 × 250 × 230 × 180 mm 57/8 × 9 18/6 × 9 1/6 × 7 1/6 in

B 150 × 250 × 300 × 250 mm 57/8 × 9 18/6 × 11 18/6 × 9 18/6 in

B* 150 × 250 × 300 × 300 mm 57/8 × 9 18/6 × 11 18/6 × 11 18/6 in

C 150 × 250 × 375 × 325 mm 57/8 × 9 18/6 × 14 37/4 × 12 18/6 in

D 150 × 250 × 375 × 350 mm 57/8 × 9 18/6 × 14 37/4 × 13 37/4 in

2.79 m²/pal 30 ft²/pal

PILLAR 24" MINI-CRETA 6" Pillar height 900 mm/35 1/16 in



(H × D × L) 150 × 203 × 406 mm 24 units/pal

5 ⁷/₈ × 8 × 16 in








RAFFINATO

WALL COLLECTION DOUBLE-SIDED















GREYED NICKEL

BEIGE CREAM

ONYX BLACK

RAFFINATO 90 MM SMOOTH



1 90 × 249 × 397 × 362 mm $3^{9}/_{16} \times 9^{13}/_{16} \times 15^{5}/_{8} \times 14^{1}/_{4}$ in 2.29 m²/pal - 24.61 ft²/pal 64 units/pal

90 MM PILLARS & CORNERS SMOOTH Pillar height 1 080 mm/42 1/2 in



90 × 249 × 359 mm $3^{9}/_{16} \times 9^{13}/_{16} \times 14^{1}/_{8}$ in 48 units/pal

RAFFINATO 180 MM SMOOTH



180 × 249 × 397 × 362 mm $7\frac{1}{16} \times 9\frac{13}{16} \times 15\frac{5}{8} \times 14\frac{1}{4}$ in 2.29 m²/pal - 24.61 ft²/pal 32 units/pal

180 MM PILLARS & CORNERS SMOOTH Pillar height 1 080 mm/42 1/2 in



 $(H \times D \times L)$ 180 × 249 × 359 mm $7^{1/16} \times 9^{13/16} \times 14^{1/8}$ in 24 units/pal

RAFFINATO 90 MM POLISHED



 $(H \times D \times L1 \times L2)$ □ 90 × 248 × 397 × 362 mm $3^{9}/_{16} \times 9^{3}/_{4} \times 15^{5}/_{8} \times 14^{1}/_{4}$ in

2.14 m²/pal - 23.08 ft²/pal 60 units/pal

90 MM PILLARS & CORNERS POLISHED Pillar height 900 mm/35 7/16 in



90 × 248 × 357 mm $3^{9}/_{16} \times 9^{3}/_{4} \times 14^{1}/_{16}$ in 40 units/pal

RAFFINATO 180 MM POLISHED



180 × 248 × 397 × 362 mm $7\frac{1}{16} \times 9\frac{3}{4} \times 15\frac{5}{8} \times 14\frac{1}{4}$ in 2.14 m²/pal - 23.08 ft²/pal 30 units/pal

180 MM PILLARS & CORNERS POLISHED Pillar height 900 mm/35 ⁷/₁₆ in



 $(H \times D \times L)$ 180 × 248 × 357 mm $7^{1/16} \times 9^{3/4} \times 14^{1/16}$ in 20 units/pal





RÖCKA WALL & EDGE DOUBLE-SIDED





BAJA BEIGE



ROCK GARDEN BROWN






CHOCOLATE RIVIERA BROWN

RÖCKA WALL & EDGE DOUBLE-SIDED

1.85 m²/pal




19.88 ft²/pal





SUPREMA SPLIT FACE WALL









SHALE GREY

CHAMPLAIN GREY

SANDLEWOOD

MOJAVE BEIGE

SUPREMA SPLIT FACE





A 203 × 305 × 457 mm B 203 × 305 × 457 mm 2.23 m²/pal

 $8 \times 12 \times 18$ in 8 × 12 × 18 in 24 ft²/pal 24 units/pal (21 units of A, 3 units of B)





SEMMA WALL COLLECTION













MOJAVE BEIGE CHAMPLAIN



GREY

SANDLEWOOD



CHESTNUT BROWN



SHALE GREY

SEMMA SPLIT-FACE DOUBLE-SIDED - REGULAR & CORNER







A 150 × 279× 406 × 267 mm $5^{7/8} \times 11 \times 16 \times 10^{1/2}$ in B 150 × 279× 406 × 267 mm $5^{7/8} \times 11 \times 16 \times 10^{1/2}$ in 2.44m²/pal 26.25 ft²/pal 40 units (30 units of A regular, 10 units of B corner)

SEMMA POLISHED DOUBLE-SIDED - REGULAR & CORNER







150 × 274× 406 × 267 mm $5^{7/8} \times 10^{18}/_{16} \times 16 \times 10^{1/2}$ in $5^{7/8} \times 10^{13}/_{16} \times 16 \times 10^{1/2}$ in B 150 × 274× 406 × 267 mm $2.44m^2/pal$ 26.25 ft²/pal 40 units (30 units of A regular, 10 units of B corner)

SEMMA PILLAR SPLIT-FACE Pillar height 900 mm/35 ⁷/₁₆ in





 $(H \times D \times L)$ $150 \times 266 \times 406 \text{ mm}$ $5\frac{7}{8} \times 10\frac{1}{2} \times 16 \text{ in}$ 24 units/pal

SEMMA PILLAR POLISHED Pillar height 900 mm/35 ⁷/₁₆ in





 $(H \times D \times L)$ $150 \times 264 \times 405 \text{ mm}$ $5^{7/8} \times 10^{7/16} \times 15^{15/16} \text{ in}$ 24 units/pal









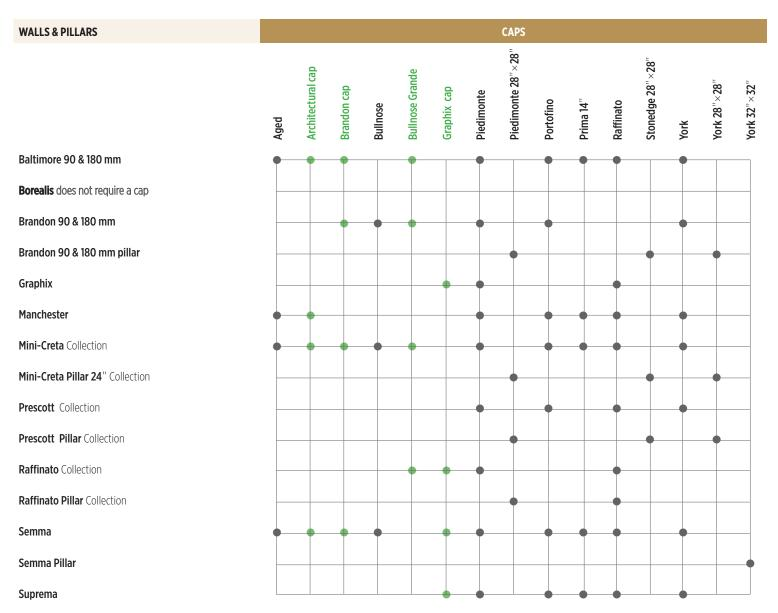
GAPS

CAP IT OFF.

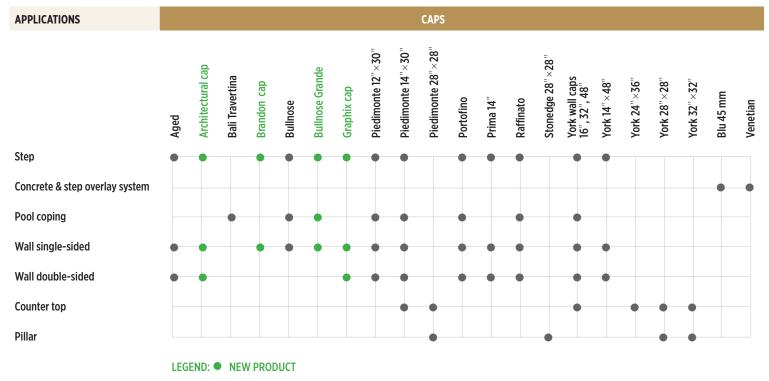
They say good design is found at the core, but great design is in the details. Techo-Bloc caps are the finishing touch to any landscape project. Offered in a large array of colours, finishes and shapes, each cap serves many purposes. See the Cap Selection Guide to see which caps fit your application.



COMPATIBILITY CHART



NOTE: The combinations shown in this chart are not complete. Other possible combinations exist.



AGED CAP DOUBLE-SIDED





SANDLEWOOD

CHESTNUT BROWN





AUTUMN RED











IAMPLAIN SHALE GREY GREY

AGED



C* $75 \times 317 \times 375 \times 345$ mm $2^{15}/_{16} \times 12^{1}/_{2} \times 14^{3}/_{4} \times 13^{9}/_{16}$ in 20.12 lin. m/pal 66 lin. ft./pal

* 10.06 lin. m /half pal * 33 lin. ft./half pal





^{*} Onyx black and chocolate brown are only available in half-pallets.

ARCHITECTURAL

DOUBLE-SIDED CAP





SANDLEWOOD



MOJAVE BEIGE



AUTUMN RED







BROWN






GREY



SHALE GREY

ARCHITECTURAL










BALI TRAVERTINA

POOL COPING






BALI TRAVERTINA







BRANDON











SHALE GREY

CHAMPLAIN GREY

SANDLEWOOD

CHESTNUT BROWN

ONYX BLACK

BRANDON CAP






90 × 356 × 406 mm 7.32 lin. m/pal 18 units

3 9/16 × 14 × 16 in 24 lin. ft./pal



BULLNOSE

CAP & POOL COPING





SANDLEWOOD



BROWN



MOJAVE BEIGE





BROWN*







CHAMPLAIN GREY

SHALE GREY

BULLNOSE



 $60 \times 305 \times 150 \text{ mm}$ $2^{3/8} \times 12 \times 5^{7/8} \text{ in}$ 27 lin. m/pal 88.60 lin. ft./pal

180 units/pal

* 13.50 lin. m/pal * 43.60 lin. ft./pal

* 90 units/pal






^{*} Onyx black and chocolate brown are only available in half-pallets.

BULLNOSE GRANDE

CAP & POOL COPING



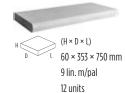




GREYED NICKEL

BEIGE CREAM

BULLNOSE GRANDE



2³/₈ × 13⁷/₈ × 29¹/₂ in 29.53 lin. ft./pal





ESCALA 3.5"













CHAMPLAIN HARVEST GOLD SANDLEWOOD SHALE GREY MOJAVE BEIGE GREY

CHESTNUT BROWN

ESCALA 3.5" CAP



 \triangle 90 × 380 × 225 × 165 mm B 90 × 380 × 300 × 240 mm $3^{9}/_{16} \times 14^{15}/_{16} \times 8^{7}/_{8} \times 6^{1}/_{2}$ in $3^{9}/_{16} \times 14^{15}/_{16} \times 11^{13}/_{16} \times 9^{7}/_{16}$ in

C 90 × 380 × 375 × 315 mm

 $3^{9}/_{16} \times 14^{15}/_{16} \times 14^{3}/_{4} \times 12^{3}/_{8}$ in

17.28 lin. m/pal.

56.70 lin. ft/pal.













SMOOTH SIDE SPLIT FACE SIDE H (H × D × L) 75 × 355 × 508 mm 14.22 lin. m/pal 28 units SPLIT FACE SIDE 46.67 lin. ft./pal



PIEDIMONTE

CAP COLLECTION DOUBLE-SIDED











RIVIERA ONYX BLACK

ROCK GARDEN

PIEDIMONTE 12"×30" WALL CAP



(H × D × L) 57 × 298 × 762 mm 21/4 × 113/4 × 30 in 24.39 lin. m/pal 80 lin. ft./pal 32 units

PIEDIMONTE 14"×30" WALL & STEP CAP



57 × 356 × 762 mm 21/4 × 14 × 30 in 18.29 lin. m/pal 60 lin. ft./pal 24 units

PIEDIMONTE 28"×28" PILLAR CAP



(H × D × L) $73 \times 711 \times 711 \text{ mm} \qquad 27/8 \times 28 \times 28 \text{ in} \\ 6 \text{ units}$








PORTOFINO

CAP DOUBLE-SIDED





PORTOFINO A B C D (H × D × L1 × L2) A 57 × 368 × 298 × 238 mm 2 1/4 × 14 1/2 × 11 3/4 × 9 3/6 in B 57 × 368 × 403 × 349 mm 2 1/4 × 14 1/2 × 15 7/6 × 13 3/4 in C 57 × 368 × 478 × 419 mm 2 1/4 × 14 1/2 × 18 18/6 × 16 1/2 in D 57 × 368 × 483 × 483 mm 2 1/4 × 14 1/2 × 19 × 19 in 15.30 lin. m/pal 50.22 lin. ft./pal

PRIMA 14"

SPLIT FACE & POLISHED CAP



















SHALE GREY

CHAMPLAIN GREY

CHESTNUT BROWN

HARVEST GOLD

AUTUMN RED

MOJAVE BEIGE

SANDLEWOOD

polished









BEIGE CREAM

GREYED NICKEL ONYX BLACK

SHALE GREY


CHESTNUT **BROWN**

PRIMA 14" SPLIT FACE



 $75 \times 356 \times 406 \,\text{mm}$ $2^{15}/_{16} \times 14 \times 16 \,\text{in}$ 19.51 lin. m/pal 64 lin. ft./pal 48 units

PRIMA 14" POLISHED




 $75 \times 356 \times 406 \,\text{mm}$ $2 \, \frac{15}{16} \times 13 \, \frac{3}{4} \times 16 \,\text{in}$ 19.51 lin. m/pal 64 lin. ft./pal 48 units



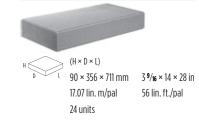


RAFFINATO CAP DOUBLE-SIDED






RAFFINATO CAP 14"×28"







STONEDGE











ONYX BLACK

CHOCOLATE BROWN

BAJA BEIGE

STONEDGE







YORK















CHOCOLATE BROWN

IVORY ONYX BLACK

ROCK GARDEN BROWN

RIVIERA

YORK 28" PILLAR CAP



 $(H \times D \times L)$ 89 × 730 × 730 mm 3 $\frac{1}{2}$ × 28 $\frac{3}{4}$ × 28 $\frac{3}{4}$ in

YORK 32" PILLAR CAP



(H ^ U ^ L)

89 × 813 × 813 mm 3 1/2 × 32 × 32 in 6 units

YORK COUNTER TOP $24"\times36"$





YORK WALL CAP 14"×48"

(H×D×L) 57 × 356 × 1 219 mm 2 1/₄ × 14 × 48 in 14.63 lin. m/pal 48 lin. ft./pal 12 units

YORK WALL CAPS 16", 32" & 48"

57 × 356 × 813 mm 2 1/4 × 14 × 32 in

57 × 356 × 1 219 mm 2 1/4 × 14 × 48 in

48 lin. ft./pal

14.63 lin. m/pal

6 units of each











STEPS & OVERLAY SYSTEM

STEP IT UP.

No matter the topography of your outdoor project, Techo-Bloc offers you a wide variety of products to build steps for all applications. Whether you dream of a delicate winding outdoor stairway, envision a bold and imposing staircase built of large rock face steps or simply need a few steps to connect the different level pavilions in your outdoor patio, Techo-Bloc has the answer.

We also offer overlay systems to restore old concrete steps, patios and balconies by concealing the staining, cracking and unkept appearance of poured concrete with a maintenance-free & salt-resistant ultra-thin paving stone solution.

BOREALIS







SAUVIGNON OAK



HAZELNUT BRANDY



BOREALIS STEP











MAYA



TONE DISTRIBUTION MEDIUM



RIVIERA



CHOCOLATE BROWN



ROCK GARDEN BROWN



BAJA BEIGE

MAYA STEP





1.22 lin. m/pal 1 unit

6 × 32 × 48 in 4 lin. ft./pal





RAFFINATO









GREYED NICKEL

BEIGE CREAM

ONYX BLACK

RAFFINATO STEP



180 × 368 × 1 067 mm $7\frac{1}{16} \times 14\frac{1}{2} \times 42$ in 9.6 lin. m/pal

9 units

31.5 lin. ft./pal









RIVIERA



BROWN





ROCK GARDEN BROWN

BAJA BEIGE

RÖCKA STEP 48" DOUBLE-SIDED



 $152 \times 378 \times 359 \times 1219 \text{ mm}$ $6 \times 14\frac{7}{8} \times 14\frac{1}{8} \times 48 \text{ in}$ 9.76 lin. m/pal 32 lin. ft./pal 8 units

RÖCKA STEP 60"



TONE DISTRIBUTION MEDIUM

 $(H \times D1 \times D2 \times L)$ $152 \times 387 \times 371 \times 1524 \text{ mm}$ $6 \times 15^{1}/_{4} \times 14^{5}/_{8} \times 60 \text{ in}$ 3.05 lin. m/pal 10 lin. ft./pal 2 units





YORK













RIVIERA

CHOCOLATE BROWN

ROCK GARDEN BROWN

BAJA BEIGE










152 × 381 × 1524 mm 3.05 lin. m/pal 2 units

6 × 15 × 60 in 10 lin. ft./pal

BLU 45 mm


SLATE & SMOOTH OVERLAY SYSTEM








BLU 45 MM - SLATE & SMOOTH





VENETIAN

SLATE & SMOOTH OVERLAY SYSTEM







CHAMPLAIN

GREY



SANDLEWOOD



MOJAVE BEIGE

GREY



CHESTNUT





HARVEST GOLD AUTUMN RED

GREYED NICKEL





SHALE GREY CHESTNUT

smooth BEIGE CREAM

BROWN

VENETIAN RISER - SLATE & SMOOTH



 $(H \times D \times L)$ $45 \times 178 \times 406 \,\text{mm}$ $1^{3}/_{4} \times 7 \times 16 \,\text{in}$ 19.52 lin. m/pal 64 lin. ft./pal 48 units

45 × 178 × 397 mm 13/4 × 7 × 15 5/8 in 19.06 lin. m/pal 62.52 lin. ft./pal 48 units

VENETIAN CAP - SLATE & SMOOTH



	(H ^ U ^ L)	
ш	45 × 356 × 406 mm	$13/4 \times 14 \times 16$ i
M	19.52 lin. m/pal	64 lin. ft./pal
\sim	48 units	
	15 x 756 x 797 mm	13/4 × 1/1 × 15.5

19.06 lin. m/pal 62.52 lin. ft./pal 48 units







EDGES

REDEFINE THE LIMITS.

Add curb appeal to your driveway and reduce maintenance of your walkways and flowerbeds with edging stones. Edging keeps the mulch in and the grass out of flowerbeds. Our edging product line is offered in both traditional and modern styles. Choose from nature-inspired colours to fit your home for a traditional look, or add a more contemporary touch to your home's exterior by opting for sharper lines and contrasting colours.



AVIGNON

EDGE







SHALE GREY

GREY

SANDLEWOOD







CHESTNUT BROWN

HARVEST GOLD

MOJAVE BEIGE

AVIGNON





 $178 \times 114 \times 305 \text{ mm}$ $7 \times 4 \frac{1}{2} \times 12 \text{ in}$ 27.44 lin. m/pal 90 lin. ft./pal

90 units/pal







BOREALIS








SMOKED PINE

HAZELNUT BRANDY

SAUVIGNON OAK

BOREALIS WALL & EDGE

16 units/pal











HAZELNUT BRANDY



BRANDON



ONYX BLACK



CHOCOLATE BROWN*



CHESTNUT BROWN



SANDLEWOOD




CHAMPLAIN GREY



SHALE GREY

BRANDON EDGE



 $\ \ \,$ $\ \,$ $\ \ \,$ $\ \ \,$ $\ \ \,$ $\ \ \,$ $\ \ \,$ $\ \,$ $\ \ \,$ $\ \ \,$ $\ \ \,$ $\ \ \,$ $\ \,$ $\ \,$ $\ \,$ $\ \ \,$ $\ \ \,$ $\$ C 180 × 100 × 425 mm

42.90 lin. m/pal 44 units of each







PIETRA

EDGE





SHALE GREY CH

CHAMPLAI GREY

SANDLEWOOD







CHESTNUT BROWN

NUT HARVEST GOLD

MOJAVE BEIGE

PIETRA





(H × D × L)

114 × 80 × 225 mm

B 114 × 80 × 300 mm C 114 × 80 × 375 mm 29.20 lin. m/pal

32 units of each

 $4^{1}/_{2} \times 3^{1}/_{8} \times 8^{7}/_{8}$ in $4^{1}/_{2} \times 3^{1}/_{8} \times 11^{13}/_{16}$ in $4^{1}/_{2} \times 3^{1}/_{8} \times 14^{3}/_{4}$ in 96 lin. ft./pal





R

RAFFINATO

PILLAR & FDGE











BEIGE CREAM

ONYX BLACK

RAFFINATO 90 MM SMOOTH



GREYED NICKEL



(H × D × L) 90 × 249 × 359 mm 3 9/16 × 9 18/16 × 14 1/8 in 48 units/pal

RAFFINATO 90 MM POLISHED





90 × 248 × 357 mm 3 ⁹/₁₆ × 9 ³/₄ × 14 ¹/₁₆ in 40 units/pal

RAFFINATO 180 MM SMOOTH



(H × D × L) 180 × 249 × 359 mm 7 ¹/₁₆ × 9 ¹³/₁₆ × 14 ¹/₈ in 24 units/pal

RAFFINATO 180 MM POLISHED



(H × D × L) 180 × 248 × 357 mm 7 ¹/₁₆ × 9 ³/₄ × 14 ¹/₁₆ in 20 units/pal





RÖCKA

WALL & EDGE










Baja Beige

ROCK GARDEN BROWN

CHOCOLATE BROWN

RIVIERA

RÖCKA WALL & EDGE DOUBLE-SIDED



Stonedge DISTRIBUTION MEDIUM





TUNDRA

FDGF



SHALE GREY





CHAMPLAIN SANDLEWOOD GREY







CHESTNUT BROWN

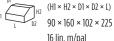
HARVEST GOLD

MOJAVE BEIGE



TUNDRA





 $90 \times 160 \times 102 \times 225 \times 250 \text{ mm}$ $3.9\% \times 6.5\% \times 4 \times 8.7\% \times 9.18\% \times 16 \text{ lin. m/pal}$ 52.50 lin. ft./pal

16 lin. m/pal 52.50 lir 64 units/pal







OUTDOOR FEATURES

SPARK UP YOUR PATIO.

With more space than rooms have to offer, it seems as if the backyard is becoming the party room. Homeowners are looking for creative and functional ways to entertain their guests under the open sky. Fire Pits, Pizza Ovens and Fireplaces can be found in this section for all your outdoor entertaining needs.

GRILL ISLAND





















SHALE GREY

CHAMPLAIN GREY

SANDLEWOOD

MOJAVE BEIGE

CHESTNUT BROWN

HARVEST GOLD

AUTUMN RED

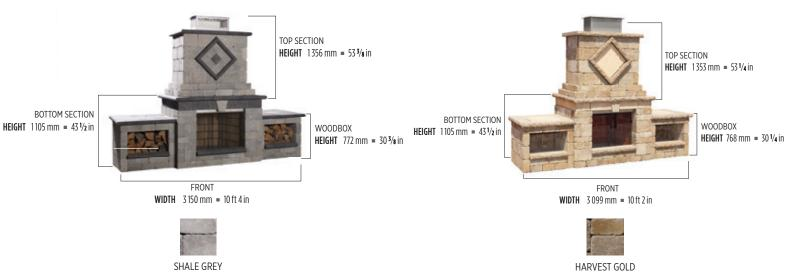
CHOCOLATE BROWN*

ONYX BLACK*

MANCHESTER FOYER

FIRE PLACE







Pre-assembled (sold separately). The harvest gold and shale grey fireplace differ both in colour and slightly in design. The harvest gold uses York caps while the shale grey uses Bullnose caps. Please refer to the Techo-Spec book for details.

MANCHESTER ELITE

PIZZA OVEN

Sold as a kit, 2 -piece modular system.





HARVEST GOLD

SHALE GREY



The chamber for the pizza oven can be purchased separately for custom pizza oven builds. Refer to Techo-Specs for product details.

MANCH Top se	HESTER ELITE Ction		ESTER ELITE I Section
HEIGHT	1260 mm = 49 5/8 in	HEIGHT	1060 mm = 41 ³ / ₄ in
WIDTH	1251 mm = 49 ¹ / ₄ in	WIDTH	1 251 mm = 49 ¹ / ₄ in
LENGTH	1248 mm = 49 1/8 in	LENGTH	1492 mm = 58 ³ / ₄ in

Comes with various pizza accessories. The Manchester Elite pizza oven kit includes colour accent pieces in each kit: the shale grey version includes onyx black accents; the harvest gold includes chocolate brown accents.





MANCHESTER RUSTIC

PIZZA OVEN

Modular system, Sold as a kit not pre-assembled





HARVEST GOLD

SHALE GREY



MANCHESTER RUSTIC BASE

HEIGHT 1100 mm = 43 5/16 in

WIDTH 1100 mm = $43^{5}/_{16}$ in LENGTH 1200 mm = $47^{1}/_{4}$ in

MANCHESTER RUSTIC COUNTER

HEIGHT 1090 mm = 42 ¹⁵/₁₆ in WIDTH 940 mm = 37 in LENGTH 762 mm = 30 in

Base and counter kits are sold separately. Upon ordering, specify counter and/or base kits. The Manchester Rustic pizza oven kit includes colour accent pieces in each kit: the shale grey version includes onyx black accents; the harvest gold includes chocolate brown accents.





SHALE GREY

RAFFINATO

PIZZA OVEN



GREYED NICKEL

EL BEIGE CREAM



RAFFINATO	PIZZA	OVEN
		BASE

RAFFINATO PIZZA OVEN Counter

HEIGHT	990 mm = 39 in	HEIGHT	990 mm = 39
WIDTH	$1077 \text{mm} = 42^{3}/_{8} \text{in}$	WIDTH	940 mm = 37
LENGTH	1 216 mm = /17 7/e in	LENGTH	762 mm = 30

Base and counter kits are sold separately. Upon ordering, specify counter and/or base kits. The Raffinato pizza oven kit includes colour accent pieces in each kit: the greyed nickel version includes onyx black accents; the beige cream includes greyed nickel accents.





FORNO

OVEN



Comes with various pizza accessories: 37" long wood pizza oven brush 42" long wood pizza peel (spatula)



FORNO

HEIGHT 1160 mm = 45 ¹¹/₁₆ in WIDTH 855 mm = 33 ¹¹/₁₆ in

LENGTH 980 mm = 38 9/₁₆ in



PRESCOTT

FIRE PIT
Sold as a kit not pre-assembled







RIVIERA ROCK GARDEN BROWN

PRESCOTT FIRE PIT

HEIGHT 457 mm ■ 18 in


WIDTH 1314 mm = 51³/₄in

LENGTH 1314 mm = 51³/₄in

Piedimonte caps included. Techo-Bloc is not responsible for any damages to the fire pit if it is not installed with a sleeve or accessory kit.

PRESCOTT INSERT

TONE DISTRIBUTION MEDIUM





RAFFINATO

FIRE PIT Sold as a kit not pre-assembled







GREYED NICKEL

BEIGE CREAM

RAFFINATO FIRE PIT

HEIGHT 540 mm = 21½ in
WIDTH 1054 mm = 41½ in

LENGTH 1 419 mm = 55 ⁷/₈ in

12"×24" caps included. Techo-Bloc is not responsible for any damages to the fire pit if it is not installed with a sleeve or accessory kit.

RAFFINATO INSERT 34 ½" - 876 mm 20" 508 mm 32 ½" - 825 mm





VALENCIA

FIRE PIT



















AUTUMN RED

HARVEST GOLD

CHESTNUT BROWN

MOJAVE BEIGE

SANDLEWOOD

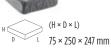
CHAMPLAIN GREY

SHALE GREY

VALENCIA FIRE PIT



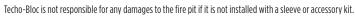




 $2^{15}/_{16} \times 9^{15}/_{16} \times 9^{3}/_{4}$ in

Height 0.375 m (375 mm) 14 3/4 in 1.243 m (1 243 mm) 48 % in (4' 1") **Exterior Diameter** Interior Diameter 0.74 m (740 mm) 29 1/8 in (2' 5")

80 units













BRANDON RECTANGLE FIRE PIT SHALE GREY

BRANDON SQUARE FIRE PIT SHALE GREY





SHALE GREY

CHESTNUT BROWN


BRANDON SQUARE FIRE PIT

Overall Height	507 mm	19 15/ ₁₆ in
Overall Width	1 289 mm	50 ³/ ₄ in
Overall Length	1 359 mm	53 ¹ / ₂ in
Cap units	6 units	
Brandon 90 mm	30 units of $\mbox{\ensuremath{A}}$	10 units of \ensuremath{B}
Brandon 90 mm corner	20 units	


BRANDON RECTANGLE FIRE PIT

Overall Height	507 mm	19 ¹⁵ / ₁₆ in
Overall Width	1130 mm	44 ¹ / ₂ in
Overall Length	1 467 mm	57 ³/ ₄ in
Cap units	8 units	
Brandon 90 mm	10 units of \ensuremath{B}	20 units of $\mathbin{\mathbb{C}}$
Brandon 90 mm corner	20 units	

BRANDON SQUARE FIRE PIT INSERT



BRANDON RECTANGLE FIRE PIT INSERT





Techo-Bloc is not responsible for any damages to the fire pit if it is not installed with a sleeve or accessory kit.

COLOUR COORDINATE

For an authentic look, each colour option is composed of a variety of darker & lighter tones.

Natural ingredients such as granite are present within the recipe to allow for a range in tones, veining and textures from one stone to another.

Final colour selection should be made with your contractor from product samples or at your local dealer from stocked product.

This colour chart serves as a guide for colour selection across product lines.

SLABS	sandlewood		shale grey	oal	red & black	mojave beige	champlain grey	iā	8	onyx black	rock garden brown	harvest gold	chestnut brown	autumn red	chocolate brown		ro	eige		brazilian sand	brushed pewter	coral sands	smoked pine	hazelnut brandy	sauvignon oak	greyed nickel	beige cream
		grey	_	charcoal				victoria	riviera							ivory	azzurro	baja beige	olive								
Solar reflectance	0.21	0.30	0.24	n/a	n/a	0.26	0.23	0.36	0.20		0.21	0.18	0.23	0.15		0.46	0.15	0.38	0.17	n/a		0.40	0.12	0.23	0.50	0.32	0.30
Solar reflectance index (SRI)	23	34	26	n/a	n/a	29	25	40	19	n/a	20	18	25	14	n/a	53	12	42	15	n/a	n/a	45	9	23	38	35	32
Aberdeen																											
Blu 60 mm - Slate																											
Blu Grande - Slate																											
Blu 60 mm (6"×13") - Slate										•					•												
Blu 60 mm & Blu Grande Smooth																											
Blu 60 mm (6''×13'') - Smooth										•					•												
Blu 60 mm & Grande - Polished																											
BLU 60 mm & GRANDE - GALAXY																											
Borealis																								•			
Inca																											
Industria - 600 series				•						•																	
Maya				Ť																							
Monticello																											
Para																											
Travertina																•											
Tux																											
IUX											_																
PAVERS	sandlewood	grey	shale grey	charcoal	red & black	mojave beige	champlain grey	victoria	riviera	onyx black	rock garden brown	harvest gold	chestnut brown	autumn red	chocolate brown	ivory	azzurro	baja beige	olive	brazilian sand	brushed pewter	coral sands	smoked pine	hazelnut brandy	sauvignon oak	greyed nickel	beige cream
Allegro																											
Antika	•																										
Blu 80 mm - Slate																											
Blu 80 mm (6"×13") - Slate	•						•			•			•														
Blu 80 mm - Smooth																											
Blu 80 mm (6"×13") - Smooth										1			•		•												•
Blu 80mm Polished										•																	
BLU 80 mm GALAXY																											
Eva																											
Flagstone																											
•										4					4												
Hera - Rectangle																											
Industria Collection		•		•											_												
Linea										•																	
Mista - Square & random Permeable	•					•																					_
Mista Grande																											
Parisien - Square & Circle	•		•										•														
Parisien - Rectangle																											
Pure																											
San Marino										•					-												
Victorien 60 mm																											
	1			1		1										1											1
Victorien 60 mm Permeable																											

● Pre-Order ● New ● Available ◆ Available 1/2 pallet

WALLS & PILLARS	sandlewood	grey	shalegrey	charcoal	red & black	mojave beige	champlain grey	victoria	riviera	onyx black	rock garden brown	harvest gold	chestnut brown	autumn red	chocolate brown	ivory	azzurro	baja beige	olive	coral sands	smoked pine	hazelnut brandy	sauvignon oak	greyed nickel	beige cream	brazilian sand
Baltimore 90 mm & 180 mm	•		•										•													•
Borealis																										
Brandon	•		•				•			•			•													
Escala Graphix																									•	
Manchester																										
Mini-Creta 3"																										
Mini-Creta 6" & Pillar collection																										
Mini-Creta 3" Architectural			•							•			•													
Mini-Creta 6" Architectural & Pillar																										
Prescott collection								•																		
Raffinato smooth & polished collection																										
Röcka															•											
Semma Split-Face			•																							
Semma Polished Suprema - collection			•																							
											=															
STEPS, CAPS AND OVERLAY SYSTEM	sandlewood		shale grey	charcoal	red & black	mojave beige	champlain grey	victoria	riviera	ony x black	rock garden brown	harvest gold	chestnut brown	autumn red	chocolate brown		azzurro	baja beige	ಲ	coral sands	smoked pine	hazelnut brandy	sauvignon oak	greyed nickel	beige cream	
A 10		grey		흥	귤			kje	iši		roc					ivory	27.E	.ję	olive	00	III.	haz	nes	gre	Ē	
Aged Cap ARCHITECTURAL CAP			•			•	•			•			•													
Bali Travertina Cap																										
BRANDON CAP																										
Bullnose Cap															4											
BULLNOSE GRANDE CAP																								•		
Escala 3.5" Cap																										
GRAPHIX CAP																								•		
Piedimonte Caps																										
Portofino Cap									•	•	•				•		•	•								
Prima 14" Cap Split Face			•																							
Prima 14" Cap Polished Raffinato Caps - Smooth			•							•															•	
Stonedge 28" Pillar Cap																										
York Collection																										
Borealis step																										
Maya step																										
Raffinato step - Smooth																										
Röcka steps 48" & 60"																										
York step									•		•				•			•								
Blu 45 mm Concrete Overlay System - Slate			•				•																			
Blu 45 mm Concrete Overlay System - Smooth			•				•						•											•	•	
Venetian Concrete Overlay System - Slate Venetian Concrete Overlay System - Smooth			•				•						•												•	
venetian concrete overlay system - smooth											_															
EDGES	sandlewood	grey	shale grey	charcoal	red & black	mojavebeige	champlain grey	victoria	riviera	onyx black	nck garden brown	harvest gold	chestnut brown	autumn red	chocolate brown	ivory	azzurro	baja beige	olive	coral sands	smoked pine	hazelnut brandy	sauvignon oak	greyed nickel	beige cream	
Avignon	S	0.0	0		_			>		•			0	В	5				0	2	S		S	- CAS		
Borealis																										
Brandon			•																							
Pietra			•																							
Raffinato Smooth										•														•		
Röcka																										
Tundra			•								_															
OUTDOOR FEATURES	sandlewood	grey	shale grey	charcoal	red & black	mojave beige	champlain grey	victoria	riviera	onyx black	rock garden brown	harvest gold	chestnut brown	autumn red	chocolate brown	ivory	azzurro	baja beige	olive	coral sands	smoked pine	hazelnut brandy	sauvignon oak	greyed nickel	beige cream	
Grill Island	8	5.0	<u>8</u>				9	->	_	•	=	<u>-</u>	0	a	<u>5</u>	-:=	<i>-</i> 0	-	- 5	- 5	S	-	S	- 60		
Manchester Foyer Fire Place			•																							
BRANDON FIRE PIT			•										•													
Prescott fire pit																										
																									•	
Raffinato fire pit																										1
Valencia fire pit			•																							
	•		•									•														

● New ● Available ◆Available 1/2 pallet

COLOUR

Due to the inherent nature of printed literature and current digital media, Techo-Bloc cannot guarantee specific colour matching to printed representations of its colour swatches.

Each colour option is composed of a variety of darker & lighter tones. Natural ingredients such as granite are present within the recipe to allow for a range in tones, veining and textures from one stone to another. Therefore, colour samples shown are approximate representations of our standard colours and actual product colours may vary.

Final colour selection should be made at your local dealer from stocked product. Techo-Bloc always recommends immediately verifying the product and colour upon reception. If there are any discrepancies, contact your local dealer before continuing your project. Installation of the product constitutes your acceptance of the product as is.

PROPER COLOUR DISTRIBUTION AND LAYING TECHNIQUES

Proper installation enhances the overall colour of pavement. Units should be randomly picked from at least two pallets when installing. This creates an attractive and subtle blending of colour.

EFFLORESCENCE

This warranty does not apply to efflorescence. Efflorescence is a natural occurring process in all concrete products which sometimes appears in the form of a white powdery film on the pavement surface. Efflorescence is more perceivable in darker colours such as Onyx Black and Chocolate Brown as there is a higher level of contrast than with other blended colours. It does not, in any way, compromise the functionality or the structural integrity of the product. Although efflorescence cannot be prevented, it will wash off over time or can be cleaned with efflorescence cleaner. Techo-Bloc accepts no responsibility or liability for this condition.

POLYMERIC HAZE

Polymeric haze from the use of polymeric joint sand may appear on your concrete products if the sand was not removed from the surface of the paver properly. This does not, in any way, affect the integrity of the product or your installation. The hazing will weather away naturally with time and rain. It can be removed with a specialized cleaner; you are advised to contact your contractor or the polymeric sand company used for advice on recommendations. Techo-Bloc accepts no responsibility or liability for this occurrence.

CONSTRUCTION RESIDUE

A by-product of cutting with a saw is residue-filled water or concrete dust. Residue-filled water or re-hydrated dust can cling to the surface and leave a concrete stain. It is recommended to wash and remove the water or concrete dust from the surface of the pavers before it dries. Construction residue can also happen through soil disturbance or environmental elements. These contaminants should be removed immediately but do not affect the integrity of the product or your installation. Techo-Bloc accepts no responsibility or liability for these occurrences.

COMPACTOR AND SNOW REMOVAL EQUIPMENT

Pavers with an embossed surface (high and low points) are more susceptible to scuff marks from vibratory plate compactors used in most concrete paver installations. Techo-Bloc recommends the use of a urethane mat between the plate and the paver surface during compacting. Contact your equipment supplier for more information about accessories for this purpose. Also, snow removal equipment should have the proper spacing, bumpers, and rubber blade guards to protect the surface of the pavers. Techo-Bloc is not responsible for damage caused by the misuse of compaction or snow removal equipment, which may leave scuff marks, or burns on pavers.

TECHO-BLOC WARRANTY

TECHO-BLOC IS PROUD TO CERTIFY that our paving stones and retaining walls meet the latest industry standards in Canada and the United States of America. All Techo-Bloc manufactured landscape products comply with and surpass all applicable standards established by the CSA (Canadian Standards Association), ASTM (American Society for Testing and Materials) and the BNQ (Bureau de normalisation du Québec), recognized as the strictest standards throughout the world.

TECHO-BLOC OFFERS A TRANSFERABLE LIFETIME WARRANTY

on the structural integrity of all paving stones and retaining wall stones it manufactures. It covers any disintegration and/or decomposition of the abovementioned products resulting from natural causes and the abnormal deterioration of the surface due to the use of sodium chloride (NaCl) such as de-icing salt.


IF PRODUCTS PROVE DEFECTIVE, we will replace these units. Techo-Bloc's responsibility is limited to its products only and not to the costs related to the installation of those products. Techo-Bloc will honor this transferable lifetime warranty with a proof of purchase such as an invoice or delivery slip.

STONEDGE COLLECTION WARRANTY


STONEDGE™ LANDSCAPE AND MASONRY PRODUCTS are manufactured under the highest standards of quality and workmanship. This warranty is offered to the original Consumer Purchaser (Homeowner), for as long as they own their home. STONEDGE™ warrants that the product is free from defects in material and workmanship, and is in compliance with the specifications of the Canadian Standards Association and the American Standards for testing Materials.

NOTE: This warranty does not apply to any breakage, chipping, natural wear or other deterioration that were caused from improper design or installation which does not comply with applicable codes, the ICPI (Interlocking Concrete Pavement Institute), NCMA (National Concrete Masonry Association) and recognized work procedures. This warranty does not apply to any damage resulting from a natural disaster or from a deliberate and/or negligible act on the part of the purchaser, owner of the building, installer or any third party.

For industry information about efflorescence, polymeric haze or information pertaining to installation specifications, please visit **www.icpi.org** or **www.ncma.org**.







Redefining LANDSCAPE PRODUCTS





TOLL FREE: 1.877.832.4625

Serving over 130 specialty landscape retailers in Canada. Visit techo-bloc.com to find the nearest one.