

# Everything but cookie-cutter.

You're not interested in creating a cookie-cutter backyard and neither are we. You seek the surprising, the inspiring...the wow-factor. We take this philosophy and make it possible in the outdoors.

You're not investing in a landscape renovation project just to create something ordinary. So, mix and match. Flirt with style. We've played with shape, scale, texture and color to create stand-out-from-the-crowd landscape products. We invite you to do the same when designing your outdoor space. Over thirty patents, twenty-four colors, sixteen textures and more shapes and sizes than we can count, help you make it personal with endless options.

You expect looks that will last when it comes to your outdoor space. We've got you covered. Not even the harshest of climates and intense de-icing salt filled winters are a match for our high-quality landscaping collections. We've worked hard to maintain our reputation as one of the leading hardscape manufacturers in the world so you can have piece of mind.

Techo-Bloc was created by design aficionados for design lovers. There is nothing generic about us, or our clients. Ask us what we do, and we'll tell you: When it comes to the outdoors, we do everything but cookie-cutter.



"Good enough wasn't good enough anymore.
People wanted something different.
We were there, ready to deliver it on a silver platter."

As early as I can remember, I was captivated by the work of my father. He was a landscaper, and I had always admired the craft. So, I spent every summer break, from the young age of 8, learning and soaking in every

part of it. With just our shovels, our plate compactors and our rubber sledges, we were able to transform an ordinary property into something we were proud of.

At that time, I'd see the same brickstyle pavers everywhere I went. Every project looked so similar. No matter how creative we got, we were always limited by the materials. I realized that the ordinary properties we worked so hard to transform were still just that... ordinary. I was hungry for something different and the market was starved of choice. So, at 18, I sought to break the mold that was confining us and the rest of our industry. I became consumed with the idea of manufacturing a better paver; one with eye-catching colors and different shapes and sizes – pavers that had natural stone textures, pavers that broke the mold of the beloved brick.

A few years later, with the help of my wife, my father and the knowledge and experience we had gained – we began paving the journey of our lives and founded Techo-Bloc. Other companies soon appeared on the scene but we had a secret ingredient. We were landscape contractors first and we knew what was worth investing in: quality you can see.

As the years went on, I became obsessed with inventing designoriented products that would make installation challenges and

engineering limitations obsolete. Our contractor friends were thanking us, we were attracting homeowner attention and the culture of the industry changed. Good enough wasn't good enough anymore. People wanted something different. We were there, ready to deliver it on a silver platter.

We haven't rested since. Our success has allowed our distribution network to grow to over 700 stores across the USA & Canada and our team has grown from 5 to over 600. We don't wake up in the morning to deliver "good enough". We work every day to impress, to surpass industry standards and to push the envelope beyond existing options for your outdoor space.

"WE WORK TO CREATE PRODUCTS
THAT NEVER LEAVE ANY
HOMEOWNER, CONTRACTOR OR
DESIGNER FEELING "STUCK" WITH
THEIR OPTIONS."

Keeping true to our beginnings, every day we try to find new ways to carve new molds because we're still not comfortable fitting into anyone else's idea of good enough.

C.C.M.

# Contents

#### Landscape Catalog 2019

#### Inspiration

- 02 Intro
- 04 A word from our founder
- 09 Backyard Planning Guide
- 10 Inspiration
- 26 The design Pillars
- 38 The design playground
- 40 HD<sup>2</sup> Technology

### Slabs

- 44 Aberdeen **P2**
- 46 Blu 60 mm Slate Collection
- 48 Blu 60 mm

  Modern Collection **D**<sup>2</sup>
- 50 Borealis **HD**<sup>2</sup>
- 52 Borealis Stepping Stones
- 53 Dunes **H**<sup>2</sup>
- 54 Flagstone 60 mm
- 55 Inca HD<sup>2</sup>
- 56 Industria
- 58 Maya
- 59 Ocean Grande **P**<sup>2</sup>
- 60 Para HD2
- 62 Travertina Raw **PD**<sup>2</sup>

#### Pavers

- 66 Permeability explained
- 68 Antika
- 70 Aquastorm
- 72 Blu 80 mm

  Slate Collection **D**2
- 74 Blu 80 mm Smooth

  Modern Collection **D**<sup>2</sup>
- 71 Diamond **HD2** NEW
- 76 Eva
- 77 Inflo
- 78 Industria NEW
- 80 Linea
- 81 Mika **HD**2
- 82 Mista
- 83 Pure
- 84 Sleek HD2
- 86 Squadra
- 87 Travertina Raw **P**2
- 88 Valet
- 89 Victorien
- 90 Villagio

#### Legacy Collection


- 92 Allegro
- 93 Parisien

## **Edges**

- 96 Avignon
- 96 Borealis
- 97 Brandon
- 97 Pietra
- 98 Raffinato
- 99 Röcka
- 98 Tundra

#### Walls

- 102 Borealis
- 104 Brandon
- 120 Escala
- 106 Graphix
- 108 G-Force
- 109 Manchester
- 110 Mini-Creta Collection
- 112 Prescott
- 114 Raffinato
- 116 Röcka
- 117 Semma
- 118 Skyscraper
- 119 Suprema
- 121 Travertina Raw



## Caps

125 Compatibility Chart

128 Architectural

126 Bali Travertina Raw

128 Brandon

126 Bullnose

127 Bullnose Grande

129 Graphix

129 Piedimonte

127 Portofino

130 Prima

130 Raffinato

131 Travertina Raw

131 York

## Steps

134 Borealis

135 Maya

136 Raffinato

137 Röcka

138 York

Overlay system

139 Blu 45 mm

139 Venetian

## <u>Outdoor</u>

#### Features

142 Pizza Ovens

144 Brandon Fire Pit

146 Prescott Fire Pit

147 Raffinato Fire Pit

148 Valencia Fire Pit

149 Manchester Foyer

#### Resources

150 Color Coordinate

152 Warranty

154 Commercial products

155 Contractors & Pricing

#### Legend

Techo-Bloc Warranty

Stonedge Warranty

De-icing Salt Resistant

( Permeable

High Definition & Density

For an authentic look, each color option is composed of a variety of darker & lighter tones. Natural ingredients are present within the recipe to allow for a range in tones, veining and textures from one stone to another. Color samples for reference only. Actual product colors may vary.

# 15 % discount

AT JARDIN DE VILLE







Jardin de Ville is pleased to offer a 15% discount to all Techo-Bloc customers.

We look forward to seeing you in-store!

Valid for a single transaction at regular price until December 31st, 2019 (excluding Must Jardin). It is non-transferable and non-cashable. The PTR code 184953 must be presented at the time of purchase. Cannot be used for payment of a credit account, a previous purchase, or the purchase of a gift card. Cannot be combined with any other offer or AccordD financing plan. Certain conditions apply. Details in-store.



# How to plan your backyard landscape renovation

#### Get the Ultimate Backyard Planning Guide

This guide breaks down the steps to a well-planned & successful landscape renovation. Learn the questions you should be asking, what to watch out for and the tips that will make you an educated customer.

Start planning your backyard! Visit techo-bloc.com/guide




## We'll help you

Make your wish list

Find the right pro

M Breakdown your budget

And much, much more!





# Inspiration Starts here


Expert ideas to lay the groundwork for your dream project.



### Small touches, big impact

Great design is born from the finest of details. Adding design touches such as a toe kick and recessed lighting under your fire pit makes a subtle statement. Add in-ground lighting, drop lighting near stairs and up-lighting on pillars to see your backyard glow as soon as the sun sets. Details are not just details. They make you stop and notice the finer things in life.

Custom fire pit: Raffinato wall & cap in Beige Cream (p. 116 & p. 130) Travertina slab in Ivory (p.62) Furniture: jardindeville.com



2

## True Custom Kitchens

Building custom kitchen features like grill islands, counters, bars and pizza ovens, lets you entertain family and friends all summer long. Elevated entertaining is made to order with our complete collection of walls. Yes, the same walls that allow you to build retaining walls, fire pits and other vertical elements also let you build your al-fresco kitchen. So, mix and match just the way you like it!



Borealis wall in Smoked Pine, p. 102 (left)
Raffinato wall in Beige Creme & Onyx Black, p. 116 (top right)
Brandon wall in Champlain Grey, p. 104 (bottom right)






Floor: Blu Grande Smooth slab in Greyed Nickel, p. 48

Walls /Fire Pit: Graphix wall in Onyx Black, p. 106


& Bullnose Grande cap in Greyed Nickel, p. 127

Steps: Bullnose Grande cap in Greyed Nickel, p. 127



# 3 Step it up a notch

Take your outdoor oasis to the next level. Raising and offsetting entertainment spaces, lounge areas and play zones at varying heights will give rise to endless enjoyable occasions. Statementmaking steps and walls are sure to stop the eye...as well as your guests in their tracks.





# 4 Your front yard shouldn't dictate your backyard

Your personality has distinct elements. Your outdoor spaces should, too. Why not change things up from front yard to back? Go classic in one and a little wilder in the other. Have fun deciding what to show off to the world and what to keep for guests' eyes only. Play by the rule of elegant yet exciting, and your style sense is sure to shine.



Linea paver in Shale Grey, p. 80 & Villagio paver Onyx Black, p. 90 (left)

Industria slab in Shale Grey, p. 56 & Victorien paver in Onyx Black, p. 89 (right)







## Drink, dine, de-stress: one space, endless experiences

Ever notice how the party always ends up in the kitchen? Now you can take that vibe outside with a patio that's smartly designed to serve as a bar, kitchen dining area and lounge, all in one. Craft up some cocktails while you're grilling, enjoy some gourmet snacks at the bar, then chill out around the fire later on, to keep things cooking all night long.


Kitchen/Bar: Brandon wall in Chestnut Brown, p. 104


Fire Pit: Brandon rectangle fire pit in Chestnut Brown, p. 144

Banding: Antika paver in Chocolate Brown, p. 68

Patio: Borealis slab 5x30 in Hazelnut Brandy and Smoked Pine, p. 50

Furniture: jardindeville.com






Travertina slab in Ivory, p. 62 (left)

Aquastorm paver in Grey, p. 70 (right)

## 6 Go green!

Discover how fab 'enviro-friendly' can look. Go for the green and color outside the lines by adding some turf to the story. Blend grass elements with the new Aquastorm paver for driveways, or with other slabs for walkways and patios. The result is a low-maintenance, permeable solution that echoes your lawn, while offering improved drainage or rainwater harvesting.





7

# Get in touch with texture

From big space to small, you can always count on texture to make things more interesting. In classic, a-little-goes-a-long-way fashion, high texture slabs keep the space subtle and inviting, without ever bordering on boring. Then wall elements step in with smooth and rough finishes to punctuate the story with a touching ending.

Ocean Grande slab in Beige Cream p. 59 (Left & bottom right)
Blu Grande polished slab in Greyed Nickel, p. 48
& Borealis slab 5x30 in Riviera, p. 50 (Top right)
Furniture: jardindeville.com










# Make fire with stone

Convert a standard space into a warm welcome with a one-of-akind look. Choose any of our wall collections to create a fire feature that adds some spark to your yard and perfectly matches the rest of your landscape. Our walls are engineered to withstand firegenerated heat (with the help of a fire-proof insert), making them the perfect option for constructing a custom fire pit. So, whether you're seeking clean and contemporary lines or rustic earthy inspiration, evenings by the fire never looked so good.




Custom fire pits:
Graphix wall in Greyed Nickel & Onyx Black, p. 106
Furniture: jardindeville.com (top left)
Borealis wall in Hazelnut Brandy, p. 102 (bottom left)
Raffinato wall & cap in Beige Cream, p. 116 et p. 130
Furniture: jardindeville.com (right)



Our products are designed to enable you to express your style, conceived with 3 key pillars in mind. Discover what makes a Techo-Bloc product, a Techo-Bloc product.


## The Design Pillars

# Color



# More than just shades of grey

Show your true colors. Take cues from your home's exterior to create mixed, matched, or contrasting color statements at ground level.



Industria paver 300x300







Beige Cream Chestnut Brown Onyx Black

Keep the fun all in the family. Shades of beige, black and brown make a play for the ground in strategically scattered style. A strong geometric pattern displays a slightly softer side when built from sophisticated shades of grey.







Greyed Nickel

Shale Grey

Onyx Black



Industria slab 50% of units cut diagonally



Industria slabs and Victorien paver




Shale Grey



Onyx Black


Create contrast with a standout framing trick that knows no borders. The Design Pillars

Scale



# Try this on for size

From larger than life to small and subtle and every size in between, there's a stone that fits your scene. Mix and match to max the impact.









Borealis - Smoked Pine 30 x 10 in - Cut in thirds

Basket of tricks. The under-over 'weaving' of the long, narrow stones punctuated with smaller contrasting squares is hypnotically stylish.



What makes this pattern so striking? We did the math and it's a perfect fit: the large stones are as wide as the small ones are long.





Para HD<sup>2</sup> Greyed Nickel 19 <sup>11</sup>/<sub>16</sub> x 29 <sup>1</sup>/<sub>2</sub> in

Para HD<sup>2</sup> Onyx Black 19 <sup>11</sup>/<sub>16</sub> x 9 <sup>13</sup>/<sub>16</sub> in




Squadra - Shale Grey 3 1/4 x 3 1/4 in




Valet - Onyx Black 6 ½ x 6 ½ in

It's hip to be square. Make a no-holds-barred statement with a bold combo of contrasting stone colors and squares that play on size.




The Design Pillars

# Texture



# The finishing touch

Our tempting textures are undoubtedly eye candy, but you'll find they're also a treat for your hands and feet.





Travertina Raw slab 30 x 30 lvory

Borealis slab 5 x 30 -Hazelnut Brandy



Square dance: The strikingly wood-like appearance of Borealis slabs fall perfectly into line when partnered with textured Travertina Raw slabs.





Pairing Blu Grande's ultrasmooth HD<sup>2</sup> finish with the rippled texture of Ocean creates a harlequin pattern that holds intriguingly infinite interest.



Ocean slab -Greyed Nickel



Blu Grande Smooth slab -Greyed Nickel

Blu Grande slab -Shale Grey



Where smooth, polished and slate meet: A calculated case of contrasts in equally sized stones makes a subtle yet ground-breaking statement.




# The design playground

Shapes and colors. Scales and proportions. Materials and finishes. This is where every element comes to play in a perfectly orchestrated game of style mastery.

















HD<sup>2</sup> Slate



Split Face

Granitex











### Scale.

Mind the scale you're working with. Larger stones are fit for grand spaces while smaller ones are ideal for banding, contouring and mosaics.



# The only paver that checks all the boxes.



# What makes a quality paving stone?



## 

HD<sup>2</sup> is the diamond of paving stones.

Built 1.5 times stronger than the industry standard.



## **☑** Texture

Ready for a close-up?

Expect smooth & intricate finishes that you can feel with your eyes.





## Patent pending HD<sup>2</sup> fusion technology

The manufacturing process fuses two concrete recipes that, when combined, form one entity to create the optimal paving stone.





## ☑ Durability

Who says good looks can't last?

Its lower absorption rate means your paving stones won't degrade.



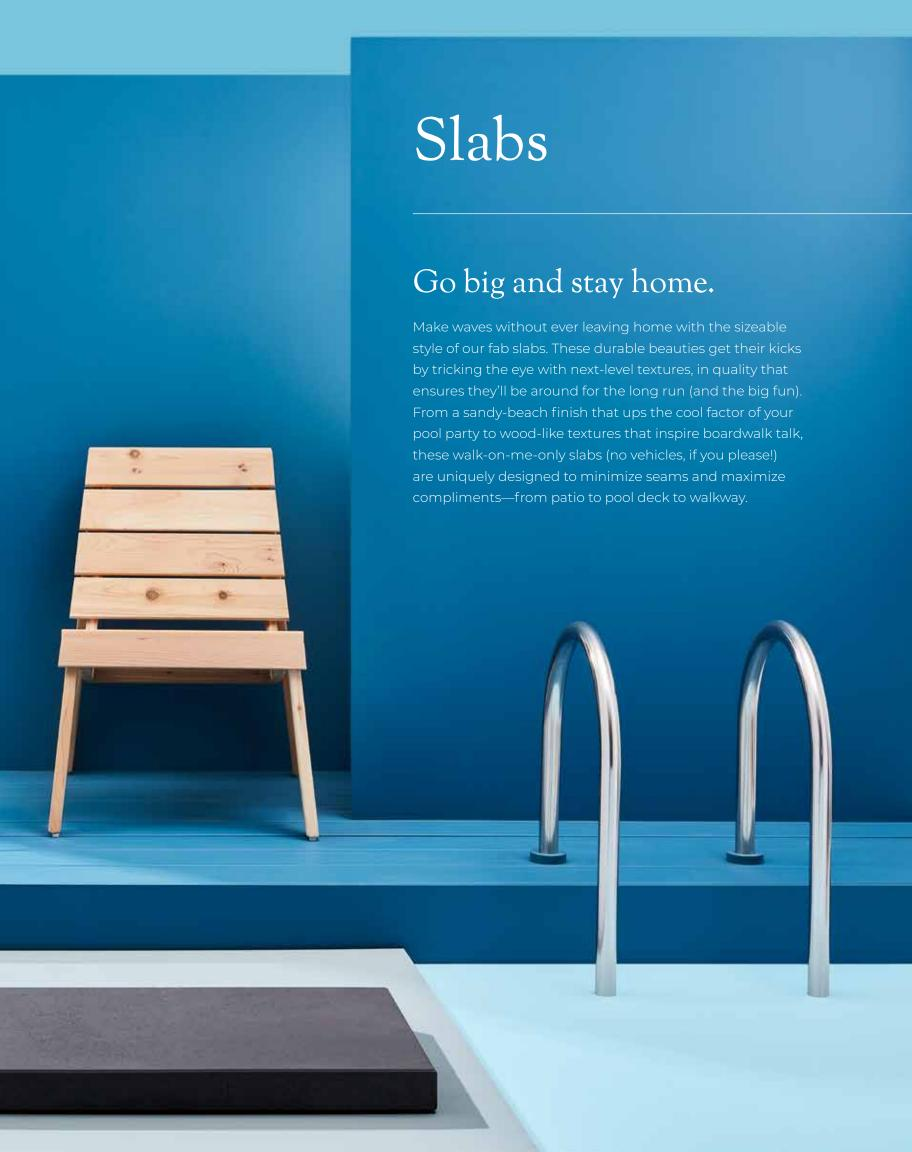
## 

Natural stones, you've met your match.

Color blends that stand the test of time against the elements.








# Aberdeen










Azzurro

20 × 10 / 20 × 20	30 × 10	30 × 20	30 × 30
Height: 2 ¼ in	Height: 2 ¼ in	Height: 2 ¼ in	Height: 2 ¼ in
20 × 10	30 × 10	30 × 20	30 × 30



Azzurro / Furniture: jardindeville.com

## Blu 60 mm

## Slate Collection Slab (T) (\*)



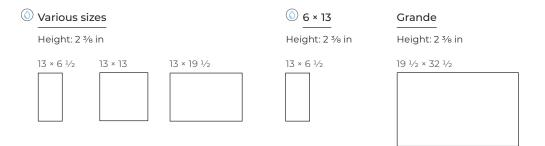







Various sizes - Champlain Grey - Slate







Various sizes - Champlain Grey - Slate



Blu Grande - Shale Grey - Smooth

## Blu 60 mm










## 





O Various sizes \*Height: 2 3/8 in

13 × 6 ½

13 × 13

13 × 19 ½

**○** 6 × 13 \*Height: 2 3/8 in

13 × 6 ½

Grande

\*Height: 2 3/8 in 19 ½ × 32 ½




# Borealis













Sauvignon Oak



Hazelnut Brandy



Smoked Pine



Riviera

Riviera

Height: 2 1/4 in

5 × 30

10 × 30


Height: 2 1/4 in

## Borealis

Stepping Stones (S)









Hazelnut Brandy

### Stepping Stones

Height: 2 1/4 in



Hazelnut Brandy

## Dunes










Chocolate Brown











# Flagstone 60 mm

Slab (T) (\*)









Champlain Grey



Sandlewood

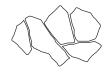


Chestnut Brown

Chestnut Brown

Height: 2 3/8 in

14 5/8 × 21 3/8



Height: 2 3/8 in

14 <sup>5</sup>/<sub>8</sub> × 10 <sup>11</sup>/<sub>16</sub>



Height: 2 3/8 in





## Inca













Victoria

### Various sizes

Height: 2 in

15 × 22 ½

15 × 7 ½

15 × 15

## Industria

## Slab (T) ∰







Smooth Polished\* Granitex Beige Cream Greyed Nickel Onyx Black Shale Grey Chestnut Brown

Greyed Nickel

### 600 Slab Series

\*Height: 2 3/8 in

23 ½ × 23 ½



\*Polished are 2 5/16 in height

Beige Cream, Greyed Nickel and Onyx Black in smooth are in stock with shorter lead times. All other finish and color combinations are made to order.




Greyed Nickel

# Maya Slab (\$)









Baja Beige



Victoria



Riviera

### 4 Various Shapes

Height: 2 1/4 in

23 × 31



Victoria

## Ocean Grande












Height: 2 3/8 in

19 ½ × 32 ½

Beige Cream / Furniture: jardindeville.com





Now available with HD² technology!

# Para





 $HD^2$  Smooth





Greyed Nickel

Beige Cream

Onyx Black



Greyed Nickel

500 × 250	500 × 500	500 × 750
Height: 2 3/18 in	Height: 2 3/8 in	Height: 2 3/8 in
19 <sup>11</sup> / <sub>16</sub> × 9 <sup>13</sup> / <sub>16</sub>	19 <sup>11</sup> / <sub>16</sub> × 19 <sup>11</sup> / <sub>16</sub>	19 <sup>11</sup> / <sub>16</sub> × 29 <sup>1</sup> / <sub>2</sub>

Greyed Nickel

# Travertina Raw

Slab (\$) (\*) [HD2]

Now available with **HD²** technology!











Ivory / Furniture: jardindeville.com









# Permeable Solutions

Eye-catching and eco-friendly.



Give new meaning to the term "environmentally conscious" with permeable pavers that are as eye-catching as they are eco-friendly. With all the desirable features of our traditional pavers, plus the added functionality of effective surface water management, permeable pavers are a rock solid way to treat your home environment to an elegant upgrade while keeping the grander environment in mind. Stress less about flooding.

### Permeable Paver

Designed with larger joint space to allow storm water to percolate through.

### Small Aggregate (2.5-10 mm)

Filters out contaminants & debris from the rainwater.

## Medium Aggregate (5-28 mm)

Transition layer that further filters out pollutants.

### Large Aggregate (40-80 mm)

Reservoir layer for rainwater harvesting & the evacuation of excess water through a drain pipe.

### **Options**

### PERMEABLE BY DESIGN


Aquastorm	p. 70
Inflo	p. 77
Pure	p. 83
Victorien Permeable	p. 89

## EXCELLENT PERMEABLE CAPABILITIES

Antika	p. 68
Blu 80 mm	p. 72
Mika	p. 81
Mista Random	p. 82
Travertina Raw	p. 87
Valet	p. 88
Villagio	p. 90



If you see the permeable icon, some or all of the products in that collection are permeable.




## Antika







T 🕸 🔕 Paver



Shale Grey



Sandlewood



Chestnut Brown



Chocolate Brown



Onyx Black



### Various sizes

Height: 2 3/8 in



# Aquastorm

Paver T 🛞 🔕









Grey

Height: 3 15/16 in

10 ½16 × 20 ½16




### Now available with HD² technology!


## NEW Diamond













Greyed Nickel & Onyx Black

Height: 3 15/16 in

12 <sup>5</sup>/<sub>16</sub> × 7 <sup>1</sup>/<sub>8</sub>



## Blu 80 mm













Various sizes - Champlain Grey - Slate

		Various sizes	6 × 13
		Height: 3 1/8 in	Height: 3 1/8 in
13 × 6 ½	13 × 13	13 × 19 ½	13 × 6 ½



Various sizes - Champlain Grey - Slate



## Blu 80 mm









### 





Polished On order Not available in 6 ×13 HD<sup>2</sup> Smooth Smooth Beige Cream Greyed Nickel Onyx Black Shale Grey Chestnut Champlain Grey Chocolate Brown only available in 6 × 13

<sup>\*</sup>Polished are 3 1/16 in height


Various si	zes	6 × 13	
*Height: 3	⅓ in		*Height: 3 1/8 in
13 × 6 ½	13 × 13	13 × 19 ½	13 × 6 ½

## Eva


### Paver (T) (\*)













Champlain Grey

#### Various sizes

Height: 2 3/8 in

8 <sup>3</sup>/<sub>4</sub> × 4 <sup>3</sup>/<sub>8</sub> 8 <sup>3</sup>/<sub>4</sub> × 8 <sup>3</sup>/<sub>4</sub>

8 <sup>3</sup>/<sub>4</sub> × 13 <sup>3</sup>/<sub>16</sub>


## Inflo











Grey

Height: 3 15/16 in

7 % × 11 <sup>13</sup>/<sub>16</sub>



## Industria

### Paver (T) 🛞






Beige Cream

All sizes are sold separately.

NEW 150 Series 200 Series			300 Series			
*Height: 3 <sup>15</sup> / <sub>16</sub> in	*Height: 3 <sup>15</sup> ⁄ <sub>16</sub> in		*Height: 3 <sup>15</sup> / <sub>16</sub> in			
150 mm × 150 mm 5 % × 5 %	200 mm × 200 mm 7 % × 7 %	200 mm × 400 mm 7 % × 15 ¾	100 mm × 300 mm 3 <sup>15</sup> / <sub>16</sub> × 11 <sup>13</sup> / <sub>16</sub>	150 mm × 300 mm 5 % × 11 13/16	300 mm × 300 mm 11 <sup>13</sup> / <sub>16</sub> × 11 <sup>13</sup> / <sub>16</sub>	



Greyed Nickel

All sizes are sold separately.

### NEW

450 Series

\*Height: 3 15/16 in

100 mm × 450 mm 3 <sup>15</sup>/<sub>16</sub> × 17 <sup>11</sup>/<sub>16</sub> 150 mm × 450 mm 5 % × 17 <sup>11</sup>/<sub>16</sub> 300 mm × 450 mm 11 <sup>13</sup>/<sub>16</sub> × 17 <sup>11</sup>/<sub>16</sub>

#### 600 Series

\*Height: 3 15/16 in


\*\*100 mm × 600 mm \*\*3 <sup>15</sup>/<sub>16</sub> × 23 <sup>5</sup>/<sub>8</sub>

Please note that the 100 mm x 600 mm is not recommended for vehicular traffic. 200 mm × 600 mm 7 % × 23 <sup>5</sup>/<sub>8</sub> \*\* 300 mm × 600 mm \*\* 11 <sup>13</sup>/<sub>16</sub> × 23 <sup>5</sup>/<sub>8</sub> 600 mm × 600 mm 23 5/8 × 23 5/8

\*\*Beige Cream, Greyed Nickel and Onyx Black in smooth are in stock with shorter lead times. All other color and texture combinations are on order.

### Linea

### Paver (T) (\*)





Small Rectangle - Shale Grey

#### Small Rectangle

Height: 3 15/16 in

3 <sup>15</sup>/<sub>16</sub> × 8 <sup>7</sup>/<sub>8</sub>

3 <sup>15</sup>/<sub>16</sub> × 12 <sup>13</sup>/<sub>16</sub> 3 <sup>15</sup>/<sub>16</sub> × 16 <sup>3</sup>/<sub>4</sub>

### Large Rectangle

Height: 3 15/16 in

5 % × 8 % 5 % × 12 <sup>13</sup>/<sub>16</sub>





## Mika















Burgundy





Burgundy

Height: 2 ¾ in

4 7/16 × 17


### Mista

### Paver T 🛞 🔕











Shale Grey



Onyx Black only available in Grande



Chocolate Brown only available in Grande



Chestnut Brown



Sandlewood not available in Grande



Champlain Grey

Champlain Grey & Chestnut Brown

Grande Height: 3 1/8 in			Mista Random Permeable  Height: 2 %16 in			Square ————————————————————————————————————

## Pure








T 🕸 🔕 Paver





Champlain Grey

#### Various sizes

Height: 3 1/18 in


9 × 9

9 × 12

9 × 15









Now available with **HD²** technology!

# Sleek T \* Paver











Shale Grey



Chestnut Brown



Champlain Grey



Greyed Nickel



Beige Cream



Onyx Black

Greyed Nickel


Height: 3 1/16 in 15 <sup>7</sup>/<sub>8</sub> × 31 <sup>15</sup>/<sub>16</sub>

## Squadra

### Paver (T) (\*)









Shale Grey



Chestnut Brown



Onyx Black



Merlot

Chestnut Brown & Onyx Black

Height: 2 3/8 in

3 ½ × 3 ½



### Travertina Raw














Height: 2 <sup>3</sup>/<sub>4</sub> in

4 7/<sub>16</sub> × 11




## Valet

### Paver T 🛞 🔕









Shale Grey & Onyx Black

Height: 2 3/8 in

6 ½ × 6 ½



## Victorien







T 🕸 🔕 Paver





Onyx Black

#### Regular or Permeable

Height: 2 3/8 in

4 ½ × 8 ½

## Villagio

Paver T \* 🕸











Shale Grey



Champlain Grey



Chocolate Brown



Onyx Black



Chestnut Brown



Merlot





Onyx Black





Shale Grey

#### Various sizes

Height: 2 3/8 in

## Allegro

### *Legacy* Paver (▼) (★)











Chestnut Brown

Shale Grey

#### Various sizes

Height: 2 3/8 in

 $5\,{}^{5}\!\!/_{16}\times4\,{}^{11}\!\!/_{16}\quad 5\,{}^{5}\!\!/_{16}\times6\,{}^{11}\!\!/_{16}\quad 5\,{}^{5}\!\!/_{16}\times7\,{}^{13}\!\!/_{16}\quad 5\,{}^{5}\!\!/_{16}\times9\,{}^{3}\!\!/_{8}$ 

### Parisien





Onyx Black only available in rectangle



Champlain Grey



Sandlewood



Chestnut Brown



Shale Grey





Chestnut Brown & Sandlewood

Circle, Various sizes

Height: 2 3/8 in

Rectangle

Height: 2 3/8 in

Square Height: 2 3/8 in

Diameter: 95 in

6 ½ × 9 3/8 6 ½ × 6 ½



## Edges





## Avignon

Edge 🛈 🛞









Shale Grey



Champlain



Sandlewood




Chestnut Brown

### Borealis

Edge (S) 🛞







Smoked Pine



Sauvignon Oak



Hazelnut Brandy

Depth: 4 ½ in

7 × 12

Depth 1: 7 3/4 in Depth 2: 8 in

6 × 48

## Brandon

Edge 🛈 🛞









Sandlewood



Champlain Grey



Shale Grey



Onyx Black



Chestnut Brown




Chocolate Brown

### Pietra

Edge 🛈 🛞









Shale Grey



Champlain



Sandlewood



Chestnut Brown

#### Various sizes

Depth: 3 15/16 in

7 ½16 × 8 %

7 ½16 × 12 ½1/16

7 ½16 × 16 ¾

#### Various sizes

Depth: 3 1/8 in

4 ½ × 8 ½ 4 ½ × 11 ½ 13/16 4 ½ × 14 ¾

### Raffinato

Edge 🛈 🛞







Tundra

Edge 🛈 🛞



Smooth

Polished on order only



Greyed Nickel



Beige Cream





Onyx Black



Shale Grey



Sandlewood



Champlain



Chestnut

90 mm

Depth: 9 13/16 in

3 %16 × 14 1/8

180 mm

Depth: 9 13/16 in Depth: 9 3/4 in

7 ½16 × 14 ½8

Polished 90 mm

3 %16 × 14 1/16

Polished 180 mm

Depth: 9 ¾ in

7 ½16 × 14 ½16

Depth 1: 4 in Depth 2: 8 % in

3 %16 × 6 5/16 × 9 <sup>13</sup>/16



## Röcka





S 🏶 Edge



Riviera



Chocolate Brown



Rock Garden Brown





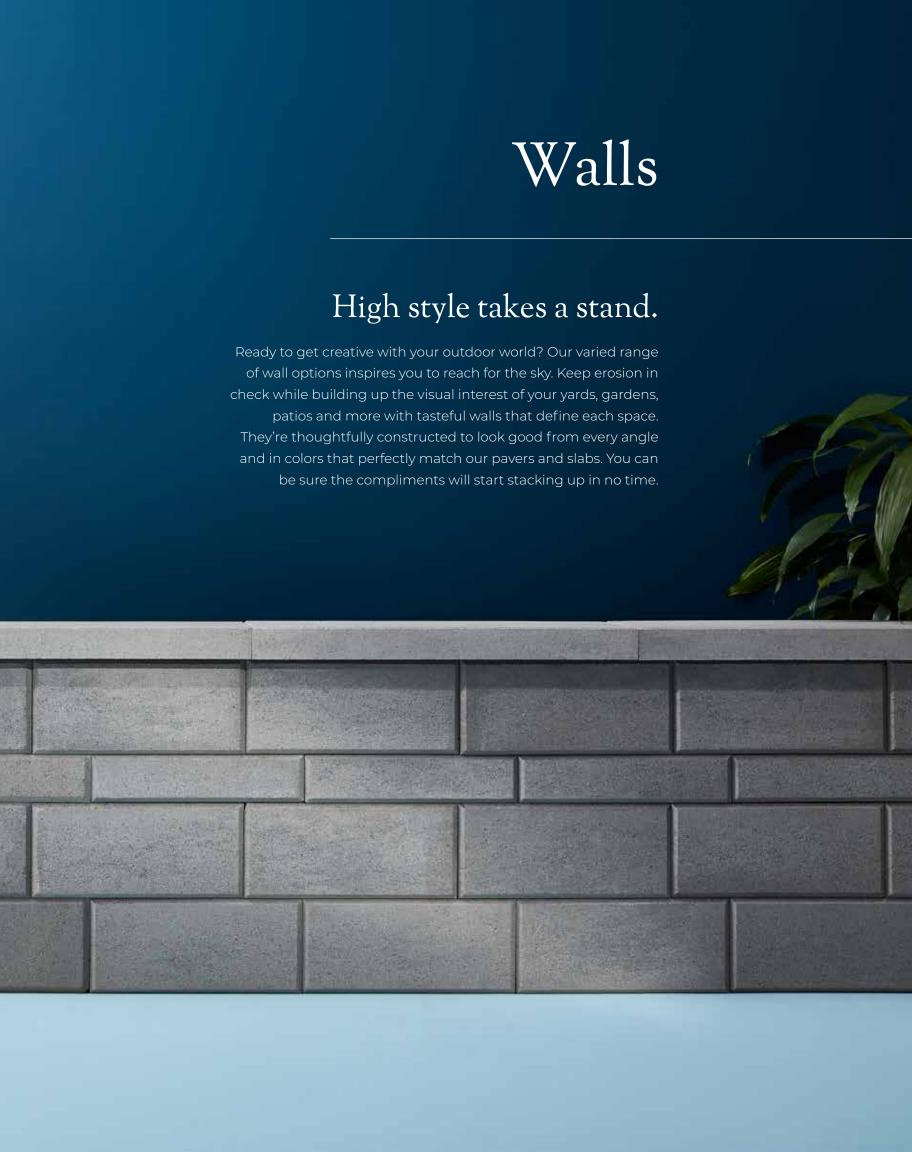
Riviera


#### Various sizes

Depth 1: 7 3/4 in Depth 2: 8 in

6 × 13 ½ 6 × 26 ½ 6 × 39 <sup>3</sup>/<sub>4</sub>









## Borealis







Sauvignon Oak

Hazelnut Brandy

Smoked Pine



Smoked Pine

#### Double - sided wall

Depth 1: 7 3/4 in Depth 2: 8 in

6 × 48

## Brandon

Wall (T) 🛞





Champlain Grey



90 mm Corner

Depth: 9 13/16 in

3 %16 × 14 3/16

180 mm Corner

Depth: 9 13/16 in

7 ½16 × 14 ¾16



Champlain Grey

#### 90 mm Double - sided wall

Depth: 9 13/16 in

Side 1:  $3\%_{16} \times 1114$  Side 1:  $3\%_{16} \times 143\%$  Side 1:  $3\%_{16} \times 1515\%_{16}$  Side 2:  $3\%_{16} \times 95\%$  Side 2:  $3\%_{16} \times 1213\%_{16}$  Side 2:  $3\%_{16} \times 143\%$ 

#### 180 mm Double - sided wall

Depth: 9 13/16 in


Side 1: 7 ½16 × 11 ¼ Side 1: 7 ½16 × 14 ¾ Side 1: 7 ½16 × 15 ½16
Side 2: 7 ½16 × 9 5% Side 2: 7 ½16 × 12 ⅓16 Side 2: 7 ½16 × 14 ¾

Side 2: 7 ½16 × 14 ¾
Side 2: 7 ½16 × 14 ¾
Side 2: 7 ½16 × 14 ¾

# Graphix Wall (T) (\*\*)









Greyed Nickel



Beige Cream



Onyx Black

Wall - Greyed Nickel / Firepit - Onyx Black

#### Double - sided Wall - Various depths

Depth: 9 ½16 - 10 1/16 - 11 - 8 1/16 in


Smooth 2 15/16 × 20

Smooth 2 15/16 × 20

Smooth 2 15/16 × 20

Split face 2 15/16 × 20


One in 4 pieces is split face and 3 in 4 pieces are smooth



Greyed Nickel

## G-Force

Wall (T) (\*)





#### Wall

Depth: 11 7/16 in

8 × 18 × 8 5/8



#### Corner

Depth: 9 in

8 × 18



Shale Grey

### Manchester

T \* Wall









#### Double-sided Wall

Depth: 7 % in

3 <sup>15</sup>/<sub>16</sub> × 11 <sup>13</sup>/<sub>16</sub>

#### Mini-Creta

#### Wall Collection (T) (\*\*)









Mini-Creta Architectural Chestnut Brown

#### 3" Double - Sided Wall & Corner - Various sizes

Depth:	9	13/16	in


Side 1:  $2^{15}/_{16} \times 9^{1}/_{16}$ Side 1: 2 <sup>15</sup>/<sub>16</sub> × 11 <sup>13</sup>/<sub>16</sub> Side 1: 2 <sup>15</sup>/<sub>16</sub> × 11 <sup>13</sup>/<sub>16</sub> Side 2: 2  $^{15}/_{16} \times 7 /_{16}$ Side 2:  $2^{15}/_{16} \times 9^{13}/_{16}$ Side 2:  $2^{15}/_{16} \times 11^{13}/_{16}$ 

Side 1: 2 15/16 × 14 3/4 Side 1: 2 15/16 × 14 3/4 Side 2: 2 15/16 × 12 13/16 Side 2: 2 15/16 × 13 3/4 \*Pillar 24 × 3"

Depth: 8 in

2 <sup>15</sup>/<sub>16</sub> × 16

\*not available in Architectural




Mini-Creta Architectural Chestnut Brown

6" Double - Sided	l Wall & Corner - Var	ious sizes			Pillar 24 × 6"
Depth: 9 13/16 in					Depth: 8 in
Side 1: 5 % × 9 ½ 16	Side 1: 5 % × 11 <sup>13</sup> / <sub>16</sub>	Side 1: 5 % × 11 <sup>13</sup> / <sub>16</sub>	Side 1: 5 1/8 × 14 3/4	Side 1: 5 1/8 × 14 3/4	5 % × 16
Side 2: 5 1/8 × 7 1/16	Side 2: 5 1/8 × 9 13/16	Side 2: 5 1/8 × 11 13/16	Side 2:5 % × 12 <sup>13</sup> / <sub>16</sub>	Side 2: 5 1/8 × 13 3/4	



Rock Garden Brown

2.25" Corner	4.5" Double-Sided Wall		4.5" Corner
Depth: 9 13/16 in	Depth: 9 13/16 in		Depth: 9 13/16 in
2 ½ × 14 ¾ 16	4 ½ × 9 × 7 ½ 6 4 ½ × 12 × 10 ½ 6	4 ½ × 15 × 13 ½	4 ½ × 14 ¾16
	Depth: 9 <sup>13</sup> / <sub>16</sub> in	Depth: 9 13/16 in Depth: 9 13/16 in	Depth: 9 <sup>13</sup> / <sub>16</sub> in Depth: 9 <sup>13</sup> / <sub>16</sub> in




## Prescott









Rock Garden Brown




Rock Garden Brown



Victoria



Riviera



Smooth - Beige Cream & Smooth - Onyx I	Black accents / Furniture: jardindeville.co	om		
*90 mm Double - Sided Wall	**90 mm Corner	*180 mm Double - Sided Wall	**180 mm Corner	
Depth: 9 <sup>13</sup> / <sub>16</sub> in	Depth: 9 13/16 in	Depth: 9 <sup>13</sup> / <sub>16</sub> in	Depth: 9 13/16 in	*Walls: Polished finish is
Side 1: 3 %16 × 15 5/8		Side 1: 7 ½ <sub>16</sub> × 15 5/ <sub>8</sub>		only available on a single side of the wall & reduces
Side 2: 3 %16 × 14 1/4	3 %16 × 14 1/8	Side 2: 7 ½16 × 14 ¼	7 ½16 × 14 ½8	the depth to 9 $\frac{3}{4}$ in.
				**Corner: Polished finish reduces the length of the corner units to 14 ½ in



## Raffinato









Smooth - Beige Cream

#### Smooth



Beige Cream



Greyed Nickel



Onyx Black

#### Polished\* on order only



Beige Cream



Greyed Nickel




Onyx Black

## Röcka

#### Wall (S) 🎇









Baja Beige



Rock Garden Brown



Chocolate Brown



Riviera

Riviera

#### Various sizes - Double - Sided Wall

Depth 1:7 3/4 in Depth 2:8 in

6 × 13 ½	6 × 26 ½	6 × 39 <sup>3</sup> / <sub>4</sub>

## Semma





T 🕸 Wall

Champlain Grey



Sandlewood




Shale Grey



Chestnut Brown





Shale Grey

Pillar

Depth: 10 ½ in

5 % × 16

Wall & Corner - Double - Sided Wall

Depth: 11 in

Side 1: 5 % × 16 Side 2: 5 % × 10 ½

## Skyscraper wall T \*









Shale Grey

Тор	Middle	Base	Corner	Extender
Depth: 23 1/4 in	Depth: 34 % in	Depth: 48 ½16 in	Depth: 18 in	Depth: 24 3/8 in
12 × 36 × 20 <sup>3</sup> / <sub>16</sub>	12 × 36 × 17 ½	12 × 36 × 17 ½16	12 × 36	12 × 20 ½

## Suprema T \* Wall






Sandlewood



Shale Grey





Shale Grey

#### Wall & Corner


Depth: 12 in

8 × 18



### Escala

#### Wall & Cap (T) (\*)





Chestnut Brown



Sandlewood



Shale Grey



Champlain Grey

Sandlewood

#### Double - Sided Wall - Various sizes Wall

Height: 9 13/16 in

Side 2:  $3\%_{16} \times 8^{11}/_{16}$  Side 2:  $3\%_{16} \times 12\%_{16}$  Side 2:  $3\%_{16} \times 14\%_{16}$  Side 2:  $3\%_{16} \times 13\%_{16}$  Side 2:  $3\%_{16} \times 14\%_{16}$ 

Cap A

Depth: 1415/16 in Side 1: 3 %16 × 8 %

Side 2: 3 %<sub>16</sub> × 6 ½

Cap B

Depth: 1415/16 in

Side 1: 3 %16 × 11 13/16 Side 2: 3 %16 × 9 7/16

Cap C

Depth: 11 ¾ in

Side 1: 3 %16 × 14 3/4 Side 2: 3 %16 × 14 3/4




### Travertina Raw









#### Wall - Double - Sided Wall

Depth: 7 15/16 in

6 × 15 %



#### Corner

Depth: 7 15/16 in

6 × 15 %









## Compatibility Chart

Walls & Pillars	Ca	ps															
	Architectural Cap	Brandon Cap	Bullnose	Bullnose Grande	Escala Cap	Graphix Cap	Piedimonte	Piedimonte 28"× 28"	Portofino	Prima 14"	Raffinato 60 mm	Raffinato 90 mm	Travertina Raw 12" × 30"	Travertina Raw 14" × 28"	York	York 28"×28"	York 32" × 32"
Borealis (does not require a cap)																	
Brandon 90 & 180 mm		X	X	×			X		X		×	×	X	X	×		
Brandon 90 & 180 mm pillar								X			X	X		X		X	
Escala	Х	Х	X	Х	Х	X	X		X	X	X	Х					
G-Force						X	X				X	X	X	X			
Graphix						X	X				X	X	X	X			
Manchester	Х						X		X	X	X	Х		X	X		
Mini-Creta Collection	Х	Х	Х	X			X		X	X	X	Х	Х	X	X		
Mini-Creta Pillar 24" Collection								X			X	X		X		X	
Prescott Collection							Х		X		X	X	X	X	X		
Prescott Pillar Collection								Х			X	Х		X		X	
Raffinato Collection				X		Х	Х				X	Х	X	X			
Raffinato Pillar Collection								Х			Χ	X		X			
Rocka (does not require a cap)																	
Semma	Х	Х	Х			X	Х		Х	Х	Χ	Х	Х	X	X		
Semma Pillar											X			X			X
Skyscraper											X	X					
Travertina Raw	X	X	X	X		X	X		X	Х	X	X	X	X	X		
Travertina Raw pillar											X	X		X		X	

NOTE: The combinations shown in this chart are not complete. Other possible combinations exist.

Applications	Cá	aps	5	1								ı					1	1			ı,		
	Architectural Cap	Bali Travertina Raw	Brandon Cap	Bullnose	Bullnose Grande	Escala Cap	Graphix Cap	Piedimonte 12" × 30"	Piedimonte 14" × 30"	Piedimonte 28" × 28"	Portofino	Prima 14"	Raffinato 60 mm	Raffinato 90 mm	Travertina Raw 12" × 30"	Travertina Raw 14" × 28"	York wall caps 16", 32", 48"	York14" × 48"	York 24" × 36"	York 28" × 28"	York 32" × 32"	Blu 45 mm	Venetian
Step	X		X	Х	X		Х	Х	X		Х	Х	X	X	X	X	Х	Х				Х	×
Concrete & step overlay system													×									×	X
Pool coping		X		X	X			×	X		×		X	×	×	×	×						
Wall single-sided	×		×	X	×	X	X	X	X		×	X	X	X	×	×	×	X					
Wall double-sided	×					×	×	×	×		×	X	×	×	×	X	X	×					
Counter top									×	×							×		×	×	×		
Pillar										×			Х			X				X	X		

#### Bali Travertina Raw

Cap (S) (\*\*)







Riviera





Rock Garden

### Bullnose

Cap (T) 🛞



Sandlewood



Shale Grey



Chestnut



Chocolate Brown



Champlain Grey



Onyx Black

Depth: 12 in





Depth: 12 in





#### Bullnose Grande

Cap (T) 🛞









Greyed nickel




Beige Cream

#### Portofino

Cap (S) 🛞









Baja Beige



Rock Garden



Chocolate Brown



Onyx Black



Azzuro



Riviera

Depth: 14 1/16 in

2 <sup>3</sup>/<sub>16</sub> × 29 <sup>1</sup>/<sub>2</sub>



#### Various sizes

Depth: 14 ½ in

 $2 \, {}^{1}\!\!/_{4} \times 11 \, {}^{3}\!\!/_{4} \times 9 \, {}^{3}\!\!/_{8} \quad 2 \, {}^{1}\!\!/_{4} \times 15 \, {}^{7}\!\!/_{8} \times 13 \, {}^{3}\!\!/_{4} \quad 2 \, {}^{1}\!\!/_{4} \times 18 \, {}^{13}\!\!/_{16} \times 16 \, {}^{1}\!\!/_{2} \quad 2 \, {}^{1}\!\!/_{4} \times 19 \times 19$ 









#### Architectural

Cap 🛈 🛞











Mojave Beige



Chocolate Brown



Depth: 12 ½ in

Chestnut



Onyx Black



Champlain



Shale Grey









2 <sup>15</sup>/<sub>16</sub> × 14 <sup>3</sup>/<sub>4</sub> × 12 <sup>3</sup>/<sub>8</sub> 2 <sup>15</sup>/<sub>16</sub> × 14 <sup>3</sup>/<sub>4</sub> × 13 <sup>9</sup>/<sub>16</sub>

Brandon

Cap (T) 🛞







Champlain Grey

Sandlewood



Chestnut



Shale Grey



Onyx Black



Depth: 14 in

3 %16 × 16



## Graphix

Cap 🛈 🛞







Smooth Side Split Face Side





Greyed Nickel





Beige Cream






Onyx Black

## Piedimonte

Cap (S) 🛞









Riviera



Rock Garden Brown



Onyx Black

Depth: 14 in

2 <sup>15</sup>/<sub>16</sub> × 20



12" x 30"

Depth: 11 3/4 in

2 ½ × 30

14" x 30"

Depth:14 in

2 ½ × 30

28" x 28" Depth: 28 in

2 % × 28



#### Prima

Cap **T ※** 







### Raffinato

Cap **(T**) **(★**)







Polished



Shale



Split face

Shale



Chestnut Brown



Chestnut Brown



Beige



Champlain



Greyed Nickel

Onyx



Sandlewood





Split face

Polished





#### 60 mm





Sandlewood

Chestnut

Brown



Shale Grey



Greyed Nickel

Beige Cream

Onyx Black

Champlain Grey



Depth: 14 in 3 %16 × 28



#### Travertina Raw

Cap (S) (\*\*)









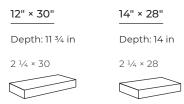
Ivory



Rock Garden



Riviera



#### York

Cap (S)









Chocolate Brown



Onyx Black



Riviera



Rock Garden Brown

28" × 28" Pillar Cap 32" × 32" Pillar Cap Depth: 28 ¾ in Depth: 32 in

3 ½ × 32



**Counter Top** 

Depth: 24 in



16", 32" & 48"

Depth: 14 in

3 ½ × 28 ¾

2 ½ × 16 2 ½ × 32

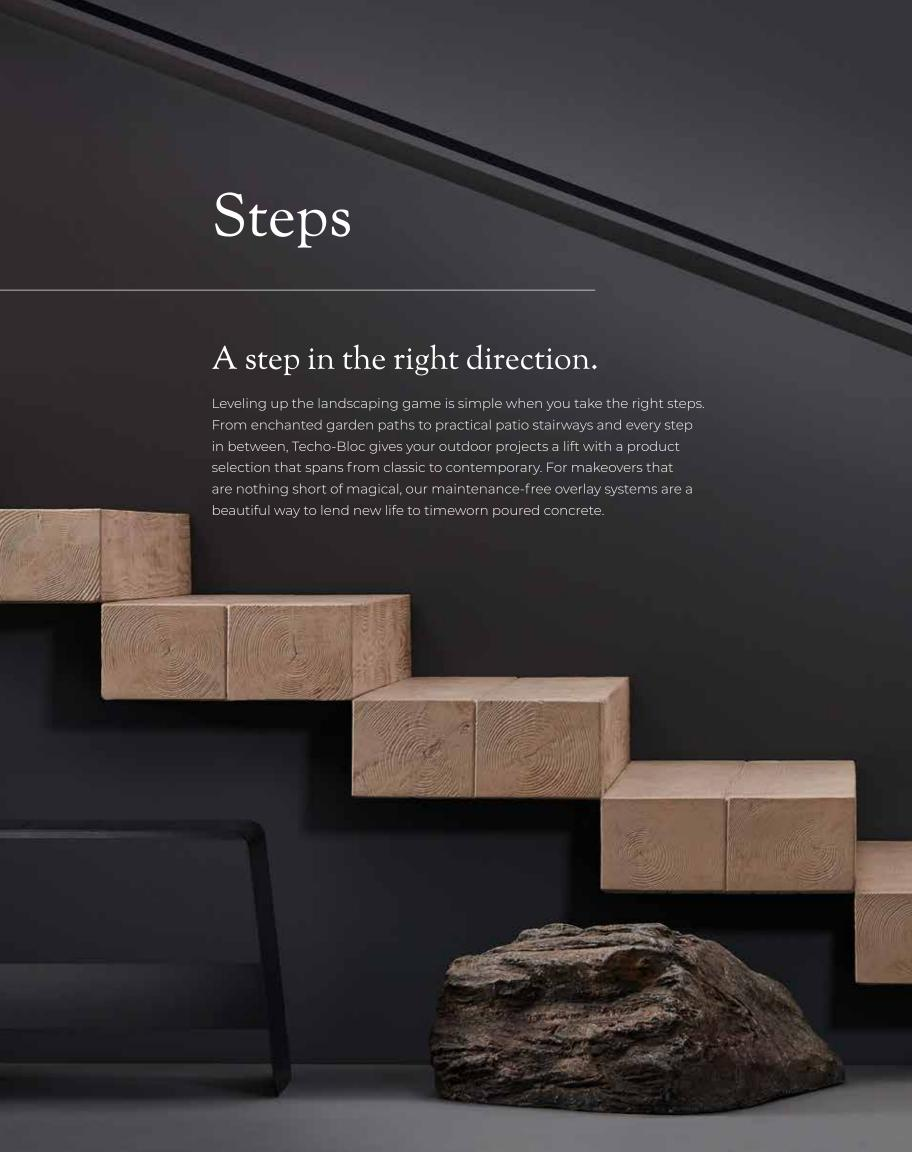
2 ½ × 48

Wall Cap

Depth: 14 in

2 ½ × 48







## Borealis

Step (S)









Н	eig	h	t: 6	i	n
15	3/,	×	16	×	48

.0 /	


Hazelnut Brandy

## Maya Step

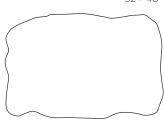








Height: 6 in 32 × 48



Riviera

## Raffinato

#### Step (T) 🛞





Greyed Nickel

14 ½ × 42



## Röcka





S 🛞 Step

Chocolate Brown



Riviera



Baja Beige



Rock Garden Brown





Riviera

48" Double-Sided 60"

Height: 6 in Height: 6 in

14 % × 14 ½ × 48




## York

## Step (S)









Chocolate Brown



Riviera



Baja Beige



Rock Garden Brown

Riviera


Height: 6 in

15 × 60



### Venetian & Blu 45 mm

T Step, riser & flooring overlay system





Venetian Chestnut Brown & Blu 45 mm Sandlewood

Blu 45 mm / Various sizes	В	Venetian Riser	Venetian Cap
Height: 1 ¾ in		Height: 1 ¾ in	Height: 1 ¾ in
13 × 13 13 × 19 ½	13 × 6 ½	Smooth: 7 × 15 5/s Slate: 7 × 16	Smooth: 14 × 15 5% Slate: 14 × 16



# Outdoor features

#### Get it while it's hot.

We've got your ticket to VIP (Very Impressive Patio) status. Fire pits, fireplaces, pizza ovens and grill islands become the life of the patio party, while turning you into a star entertainer. Take your pick from clever or classic finishes, in colors made to match our other stone features. Light the spark — and don't be surprised if you find yourself inviting the neighbors over to celebrate nothing in particular.



#### Pizza ovens





#### Forno (sold separately)

#### Features:

Capacity: 4 medium pizzas Stainless Steel Chimney Electro galvanized painted steel Fire brick based insulation Thermometer

#### Comes with various pizza accessories:

37" long wood pizza oven brush 42" long wood pizza peel (spatula)



#### Manchester Rustic pizza oven (on order only)



Shale Grey



Chestnut Brown

BASE	Height	Width	Length
_	43 5/16	43 5/16	47 1/4
COUNTER	Height	Width	Length
	42 15/16	37	30



#### Raffinato pizza oven (on order only)



Greyed Nickel / Onyx Black



Beige Cream / Greyed Nickel

BASE _	Height	Width	Length
	39	42 3/8	47 %
COUNTER _	Height	Width	Length
	39	37	30











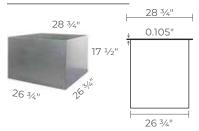
# Brandon

T 🕸 Fire pit

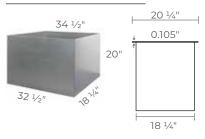


Both pictures: Chestnut Brown

#### Brandon Square insert



#### Brandon Rectangle insert




Piedimonte caps & metal fire pit insert included. Techo-Bloc is not responsible for any damages to the fire pit if it is not installed with an insert sleeve or accessory kit.



SQUARE	Height	Width	Length
	19 15/16	53 ½	53 ½
RECTANGLE	Height	Width	Length
	19 15/16	44 1/2	57 3/4

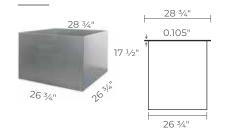
# Prescott

Fire pit (S) (\*\*)





#### Insert




Piedimonte caps & metal fire pit insert included. Techo-Bloc is not responsible for any damages to the fire pit if it is not installed with an insert sleeve or accessory kit.

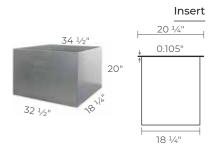
Height	Width	Length
18	51 3/4	51 3/4

# Raffinato

T \* Fire pit







12" × 24" caps & metal fire pit insert included. Techo-Bloc is not responsible for any damages to the fire pit if it is not installed with an insert sleeve or accessory kit.

Overall Height	Width	Length
21 1/4	41 1/2	55 %

Greyed Nickel & Onyx Black

# Valencia

### Fire pit 🛈 🛞





Chestnut Brown

#### Insert sold separately

diameter: 29 1/8"



Height	Exterior Diameter	Interior Diameter
14 3/4	48 15/16	29 1/8

Techo-Bloc is not responsible for any damages to the fire pit if it is not installed with a sleeve or accessory kit.

## Manchester





T \* Foyer

Shale Grey



Chestnut Brown





Shale Grey

#### Chestnut Brown

Top Section	Bottom Section	Woodboxes
53 <sup>3</sup> / <sub>8</sub> × 52 × 32	43 ½ × 60 ½ × 44	30 <sup>3</sup> / <sub>8</sub> × 34 × 36 <sup>5</sup> / <sub>8</sub>

#### Shale Grey

Top Section	Bottom Section	Woodboxes
53 ½" × 52 × 32	43 ½ × 59 × 43	30 ½ × 33 × 34

Pre-assembled (sold separately).

The Chestnut Brown and Shale Grey fireplace differ both in color and slightly in design.

The Chestnut Brown uses York caps while the Shale grey uses Bullnose caps. Please refer to the Techo-Spec for details.

## Color Coordinate

For an authentic look, each color option is composed of a variety of darker & lighter tones. Natural ingredients such as granite are present within the recipe to allow for a range in tones, veining and textures from one stone to another. Final color selection should be made with your contractor from product samples or at your local dealer from stocked product. This color chart serves as a guide for color selection across product lines.

Slabs	Sandlewood	Grey	Shale Grey	Red & Black	Mojave Beige	Champlain Grey	Victoria	Riviera	Onyx Black	Rock Garden Brown	Chestnut Brown	Chocolate Brown	Ivory	Azzurro	Baja Beige	Smoked Pine	Hazelnut Brandy	Sauvignon Oak	Greyed Nickel	Beige Cream	Carbon	Burgundy	Merlot
Aberdeen HD <sup>2</sup>										X				X	×								
Blu 60 mm - Slate HD <sup>2</sup> @	X		X		X	X					X												
Blu Grande - Slate	X		X		X	X					X												
Blu 60 mm (6X13) - Slate (a)	X		X		X	X			X		X	X											
Blu 60 mm Smooth (a)			X			X			X		X								X	X			
Blu 60 mm Smooth HD <sup>2</sup> (0)			X			X			X		X												
Blu 60 mm (6X13) - Smooth (6)			X			X			X		X	X							X	X			
Blu 60 mm (6X13) - Smooth HD <sup>2</sup> (0			X			X			X		X												
Blu Grande - Smooth			X			X			X		X								X	X			
Blu Grande Smooth HD <sup>2</sup>			X			X					X												
Blu 60 mm & Grande - Polished			X						X		X								X	X			
Borealis HD <sup>2</sup>								X								X	X	X					
Borealis Stepping Stones																	X						
Dunes HD <sup>2</sup>								X		×		X											
Inca HD <sup>2</sup>							X	X							X								
Flagstone 60 mm	X					X					X												
Industria - 600 Series			X						X		X								X	X			
Maya							X	Х							X								
Ocean Grande HD <sup>2</sup>																			X	×			
Para HD <sup>2</sup>									X										X	X			
Travertina Raw HD <sup>2</sup>								X		X			X										

#### **Pavers**

Aquastorm ©		X																	
Allegro	×		X			X				X									
Antika 💿	×		X					X		X	X								
Blu 80 mm - Slate 💿	×		X		X	X				X									
Blu 80 mm (6X13) - Slate (6)	×		X		X	X		X		X	X								
Blu 80 mm - Smooth (6)			X			X		X		X					X	X			
Blu 80 mm - Smooth HD <sup>2</sup> (0)			X			X		X		X									
Blu 80 mm (6X13) - Smooth (6)			X			X		X		X	X				X	X			
Blu 80 mm (6X13) - Smooth HD <sup>2</sup> (0)			X			X		X		X									
Blu 80 mm - Polished (On order only) (0			X					X		X					X	X			
Diamond NEW			X					X		X					X	X	X		
Eva	×		X		X	X				X									
Industria Collection NEW			X					X		X					X	X			
Inflo (0)		X	X							X									
Linea	×		X			X		X		X	X								
Mika HD <sup>2</sup> 💿									X								X	X	
Mista Random & Square (0)	×		X			X				X									
Mista Grande			X			X		X		X	X								
Parisien - Circle & Square	×		X			X				X									
Parisien - Rectangle	×		X			X		X		X	X								
Pure (0)	×		X			X				X									
Sleek HD <sup>2</sup>			X			X		X		X					X	X			
Squadra			X					X		X									)
Travertina Raw HD <sup>2</sup> ©							X		X			X							
Valet (0)	×		X			X		X		X									
Victorien 60 mm	×	X	X	X				X			X								
Victorien 60 mm permeable 💿			X							X									
Villagio 💿	×		X			X		X		X	X								

Edges	Sandlewood	Grey	Shale Grey	Red & Black	Mojave Beige	Champlain Grey	Victoria	Riviera	Onyx Black	Rock Garden Brown	Chestnut Brown	Chocolate Brown	Ivory	Azzurro	Baja Beige	Smoked Pine	Hazelnut Brandy	Sauvignon Oak	Greyed Nickel	Beige Cream	Carbon	Burgundy	Merlot
Avignon	X		×			×					×												
Borealis																X	X	×					
Brandon	X		X			X			X		X	X											
Pietra	X		X			X					X												
Raffinato Collection									X										X	X			
Röcka								X		X		X			X								
Tundra	X		Х			X					X												

#### Walls & Pillars

																			_
Borealis													X	X	X				
Brandon	X	Х		X			×		X										
Escala	х	Χ		Х					Х										
G-Force	X	X		X					X										
Graphix							X									X	X		
Manchester	X	X		X			X		X	X									
Mini-Creta Wall	X	X	X	X			X		X	X									
Mini-Creta Architectural Wall	X	X		X			X		X	X									
Mini-Creta Pillars	X	X		X					X										
Mini-Creta Architectural Pillars	X	X		X					X										
Prescott Collection					X	X		X											
Raffinato Collection							X									X	X		
Rocka						X		X		X		X							
Semma	X	X		X					X										
Skyscraper		X							X										
Suprema	X	X		X															
Travertina Raw						X		X			X								

#### Steps, caps and overlay system

Architectural Cap	X	X	× ×		X		X	X									
Bali Travertina Cap				X		X			X								
Brandon Cap	X	×	×		X		X										
Bullnose Cap	X	X	×		X		X	X									
Bullnose Grande Cap															X	X	
Escala Cap	X	X	X				Х										
Graphix Cap					X										X	X	
Piedimonte Cap				X	X	X											
Portofino Cap				X	X	X		X		X	X						
Prima 14" Cap	X	X	×				X										
Prima 14" Polished		X			X		X								X	X	
Raffinato Cap Collection	X	X	×		X		X								X	X	
Travertina Raw				X		X			X								
York Collection				X	X	X		X	X								
Borealis Step												X	X	X			
Maya Step				X		X		Х			X						
Raffinato Step					X										X	X	
Rocka Step				X		X		Х			X						
York Step				X		X		Х			X						
Blu 45 mm Overlay System - Slate	X	X	×				X										
Blu 45 mm Overlay System - Smooth		X	×		X		X								X	X	
Venetian Overlay System - Slate	X	X	×														
Venetian Overlay System - Smooth		×	×				Х								Х	X	

#### **Outdoor Features**

Manchester Foyer		X					X							
Brandon Firepit		X					X							
Prescott Firepit					Х	X								
Raffinato Firepit											X	X		
Valencia Firepit	X	X	X	X			X							
Manchester Rustic, Pizza Oven		X					X							
Raffinato, Pizza Oven											X	X		

## Warranty

#### A Standard of Care

The care of high quality concrete products is similar to the care of any product left in the environment 365 days and nights per year. Very mild cleaning using detergents, water and product specific chemicals is necessary and similar to cleaning patio furniture, a vehicle's chrome, plastic, or paint, etc. in order to enhance their presence and charm. Sealers of all types (high, middle, and low sheen, pigmented/tinted, penetrating or film forming) are available for additional protection from acid rain, stains and nature's worst. To get the most from your investments take care of them and they'll take care of you.

For any questions on industry-specific cleaners and sealers, see your local hardscape dealer/distributor, contact your contractor, contact us or search online.

It is contrary to Techo-Bloc's SOP (Standard Operating Procedures) to be involved in the care of a mature pavement or retaining structure. Care as mentioned above is the responsibility of the owner for any and all outdoor products.

NCMA disclaimer: "In areas where segmental retaining walls will be repeatedly exposed to snow (such as from snow plowing operations) consider periodically applying sealants or water repelling chemicals (silane or siloxane compounds) to the wall surface."

#### Color

Due to the inherent nature of printed literature and current digital media, Techo-Bloc cannot guarantee specific colour matching to printed representations of its colour swatches.

Each colour option is composed of a variety of darker & lighter tones. Natural ingredients such as granite are present within the recipe to allow for a range in tones, veining and textures from one stone to another. Therefore, colours samples shown are approximate representations of our standard colours and actual product colours may vary.

Final colour selection should be made at your local dealer from stocked product. Techo-Bloc always recommends immediately verifying the product and colour upon reception. If there are any discrepancies, contact your local dealer before continuing your project. Installation of the product constitutes your acceptance of the product as is.

#### **Efflorescence**

this warranty does not apply to efflorescence. Efflorescence is a natural occurring process in all concrete products which sometimes

appears in the form of a white powdery film on the pavement surface. Efflorescence is more perceivable in darker colours such as Onyx Black and Chocolate Brown as there is a higher level of contrast than with other blended colours. It does not, in any way, compromise the functionality or the structural integrity of the product. Although efflorescence cannot be prevented, it will wash off over time or can be cleaned with efflorescence cleaner. Techo-Bloc accepts no responsibility or liability for this condition.

#### Polymeric haze

Polymeric haze from the use of polymeric joint sand may appear on your concrete products if the sand was not removed from the surface of the paver properly. This does not, in any way, affect the integrity of the product or your installation. The hazing will weather away naturally with time and rain. It can be removed with a specialized cleaner; you are advised to contact your contractor or the polymeric sand company used for instructions & recommendations. Techo-Bloc accepts no responsibility or liability for this occurrence.

#### **Construction residue**

A by-product of cutting with a saw is residue-filled water or concrete dust. Residue filled water or re-hydrated dust can cling to the surface and leave a concrete stain. It is recommended to wash and remove the water or concrete dust from the surface of the pavers before it dries. Construction residue can also happen through soil disturbance or environmental elements. These contaminants should be removed immediately but do not affect the integrity of the product or your installation. Techo-Bloc accepts no responsibility or liability for these occurrences.

#### Proper color distribution and laying techniques

Proper installation enhances the overall color of pavement. Units should be randomly picked from at least two pallets when installing. This creates an attractive and subtle blending of color.

#### Compactor and snow removal equipment

Pavers with an embossed surface (high and low points) are more susceptible to scuff marks from vibratory plate compactors used in most concrete paver installations. Techo-Bloc recommends the use of a urethane mat between the plate and the paver surface during compacting. Contact your equipment supplier for more information about accessories for this purpose. Also, snow removal equipment should have the proper spacing, bumpers, and rubber blade guards to protect the surface of the pavers. Techo-Bloc is not responsible for damage caused by the misuse of compaction or snow removal equipment, which may leave scuff marks, or burns on pavers.

# "We only craft products we would want in our own backyards"

#### Techo-Bloc Warranty

TECHO-BLOC IS PROUD TO CERTIFY that our paving stones and retaining walls meet the latest industry standards in Canada and the United States of America. All Techo-Bloc manufactured landscape products comply with and surpass all applicable standards established by the CSA (Canadian Standards Association), ASTM (American Society for Testing and Materials) and the BNQ (Bureau de normalisation du Québec), recognized as the strictest standards throughout the world.

TECHO-BLOC OFFERS A TRANSFERABLE LIFE-TIME WARRANTY on the structural integrity of all paving stones and retaining wall stones it manufactures. It covers any disintegration and/or decomposition of the above-mentioned products resulting from natural causes and the abnormal deterioration of the surface due to the use of sodium chloride (NaCl) such as de-icing salt.

IF PRODUCTS PROVE DEFECTIVE, we will replace these units. Techo-Bloc's responsibility is limited to its products only and not to the costs related to the installation of those products. Techo-Bloc will honor this transferable lifetime warranty with a proof of purchase such as an invoice or delivery slip.

ALL EXCLUSIONS CONCERNING COLOR, efflorescence, polymeric haze, construction-born residue, compactor & snow removal equipment apply.

#### S Stonedge Collection Warranty

STONEDGE™ LANDSCAPE AND MASONRY products are manufactured under the highest standards of quality and workmanship. This warranty is offered to the original Consumer Purchaser (Homeowner), for as long as they own their home. STONEDGE™ warrants that the product is free from defects in material and workmanship, and is in compliance with the specifications of the Canadian Standards Association and the American Standards for testing Materials.

All exclusions concerning color, efflorescence, polymeric haze, construction-born residue, compactor & snow removal equipment apply. Unlike the Techo-Bloc products, Stonedge products are not warranted for the use of sodium chloride (NaCl) such as de-icing salt unless othewise stated. We recommend the use of these products in backyards where winter access is limited.

#### NOTE:

This warranty is for residential construction only. This warranty does not apply to any breakage, chipping, natural wear or other deterioration that were caused from improper design or installation which does not comply with applicable codes, the ICPI (Interlocking Concrete Pavement Institute), NCMA (National Concrete Masonry Association) and recognized work procedures. This warranty does not apply to any damage resulting from a natural disaster or from a deliberate and/or negligible act on the part of the purchaser, owner of the building, installer or any third party.

For industry information about efflorescence, polymeric haze or information pertaining to installation specifications, please visit www.icpi.org or www.ncma.org.



# Institutional, Commercial & Industrial

#### Where design meets durability.

With over 35 international patents, we aim to strike the perfect balance of natural hues and incredibly-authentic textures across a diverse range of scale. We then apply 30 years of manufacturing know-how to deliver best-in-class precision and quality backed by a warranty like no other.

Discover the widest selection of commercial grade pavements, permeable pavements and retaining walls – engineered to bring your design to life, even in the harshest environments.

#### www.techo-bloc.com/specifier



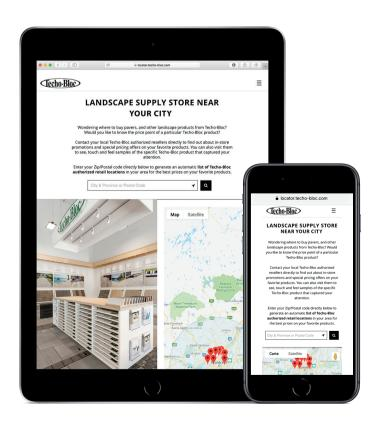
# Ready to take the next step?

# Find your contractor match

### Techo-Pro concierge service will connect you with the right landscaping contractor

The homeowner-contractor relationship will be a determining factor in your project's success. As for choosing the right contractor, we've got you covered. Allow our concierge team help connect you with a pre-screened, certified installer that would be the right fit for you and your project.

Connect with our team. Go to techo-bloc.com/guide





# Get local pricing

Fallen in love with a Techo-Bloc product?

Get pricing from a Techo-Bloc reseller near you through our website.

Find a store on techo-bloc.com/guide



Landscape Catalog

