

l a rev app

INSTALLS
UP TO

8X FASTER
THAN NATURAL
STONE

PERFORMANCE BY DESIGN

Beonstone is the revolutionary way to achieve a stunning stone aesthetic in a fraction of the time and cost of real stone. From the timeless style of hand-cut stone to the clean, modern lines of stacked stone, Beonstone panelized stone siding offers a solution for any commercial or residential project with benefits that can't be emulated by any other system on the market.



UNMATCHED AESTHETICS

Available in four styles and 11 integral colors, there's a Beonstone perfect for any structure. Each collection contains 15 unique patterns to ensure the truly random look of natural stone, making it a perfect focal point or accent in both interior and exterior applications.



STREAMLINED INSTALLATION

Beonstone's patented mechanical anchoring system ensures perfect alignment and eliminates the need for mortar or grout. Featuring an intelligent Z-shaped panel, Beonstone doesn't require any special corner shapes or sizes, and allows for installation in any weather conditions.



BUILT-IN MOISTURE PROTECTION

The patented D.RAIN system provides peerless moisture protection. Integrated into each interlocking panel, the D.RAIN system channels water through and out of the wall and provides an air gap to completely eliminate water damage or mold growth. See page 2 for more details.



GET THE JOB DONE FASTER

Beonstone allows even a small crew to cover 25 sq. ft. per hour – up to 4x faster than other mechanically-attached veneer systems.



50-YEAR WARRANTY

Backed by a 50-year materials warranty and tested by IAPMO under the most challenging conditions, Beonstone delivers complete peace of mind for you and your customers.

NOVATION

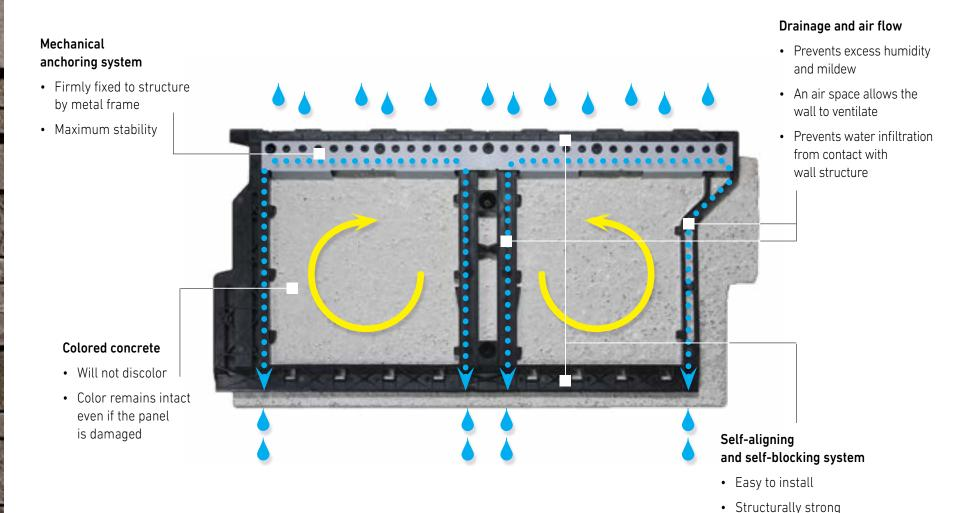
INNOVATIVE TECHNOLOGY WITH UNEQUALLED PERFORMANCE.

THE PATENTED D.RAIN SYSTEM.

The D.RAIN system built into the back of every panel automatically aligns, blocks and anchors the panel and provides for safe drainage in the event of water infiltration.

The panelized system allows for rapid installation in a fraction of the time of other attached masonry veneer systems – and without the need for specialized crews.

With self-aligning, interlocking panels that automatically establish a code-compliant air gap and continuous moisture management system, installing Beonstone is beyond simple – just start, clip and fasten.



FIND A DEALER.

EXPERIENCE BEONSTONE FOR YOURSELF.

Our national network of Beonstone distributors are here to help bring your next project to life – whether it's a small-scale renovation or a commercial-grade build.

Visit Beonstone.com to order product samples, view specification documents, step-by-step installation guidelines, find your local Beonstone distributor and more.


UNPRECEDENTED EASE OF INSTALLATION.

UNPARALLELED PERFORMANCE.

No mortar, no glue and no guesswork - just perfect installations in a fraction of the time.

Install up to eight times faster than natural stone over any substrate in just three easy steps.





Framing

Insulation

OSB or plywood

Water barrier paper

Elastomeric membrane

Beonstone panelized stone siding

Typical structure of a standard outside wall

IAPMO-APPROVED SYSTEM

Beonstone panels are IAPMO-approved, including for use in Florida over any standard sheathing. The triple-screw system ensures that panels can be installed indoors or outdoors directly on a partition wall, concrete foundation, OSB or rigid insulation – no need to hit studs.

Standard framed wall with sheathing



Standard framed wall with OSB or plywood



Standard framed wall with OSB or plywood and rigid insulation



Precast or poured concrete












ENHANCED by science

Beonstone's unique design combines the refined appearance of stone with the simple, highly efficient installation and performance benefits of mechanically attached siding.

Explore the Beonstone collection to find the aesthetic that matches your next commercial or residential construction or renovation project.















Beonstone products are ideal for interior or exterior applications in residential or commercial projects – wherever the design calls for the timeless touch of stone.

Whether using as an accent, blending with mixed materials or cladding an entire structure, no product installs, performs and appears quite like Beonstone.


































A sleek, modern aesthetic. The performance of Beonstone.

Available in four clean, cool colors, the Horizon Collection brings elegance to contemporary projects and blends beautifully with other materials.



HORIZON COLLECTION - BASALTO



HORIZON COLLECTION - CARBO



HORIZON COLLECTION - GRAPHO




HORIZON COLLECTION - GRIO





The timeless aesthetic of natural hand-hewn stone. The performance of Beonstone.

With six natural colors, the Classic Collection delivers nearly endless opportunities for adding timeless, classic style.



TIMELESS AESTHETIC







CLASSIC COLLECTION - **BASALTO**



CLASSIC COLLECTION – **CARBO**



CLASSIC COLLECTION – **GRAPHO**



CLASSIC COLLECTION – **OSLO**



CLASSIC COLLECTION – **PORTO**



CLASSIC COLLECTION - TERO






The depth and motion of stacked stone.

The performance of Beonstone.

Available in three bold colors, Element's dramatic shadow lines add texture and structure to new construction and renovation projects alike.



DRAMATIC SHADOW LINES







ELEMENT COLLECTION - **OXO**



ELEMENT COLLECTION – **CARBO**





The classic mid-century modern aesthetic.
The performance of Beonstone.

Light or dark, the Canyon Collection's three color options evoke the great outdoors to add depth and texture to any architectural design.



DRAMATIC SHADOW LINES







CANYON COLLECTION – **CARBO**




CANYON COLLECTION – **RIALTO**



CANYON COLLECTION - TERO





Complete the project with Beonstone accessories, specially designed to match all product colors and styles.

COLORS

All accessories are available in four colors



BLACK




GRAY



BEIGE



BROWN



KEYSTONE

10 in. x 7 ½ / 6 ½ in. x 2 ½ in. (25.4 cm x 19.05 / 16.51 cm x 6.35 cm)



RECEPTACLE STONE

8 in. x 6 in. x 2 in. (20 cm x 15.24 cm x 5.08 cm)



LIGHT FIXTURE STONE

10 in. x 8 in. x 2 in. (25.4 cm x 20 cm x 5.08 cm)



WINDOW SILL

32 in. x 4 in. x 2 in. (81.28 cm x 10.16 cm x 5.08 cm)



SILL

32 in. x 4 in. x 2 in. (81.28 cm x 10.16 cm x 5.08 cm)



